

Basel II – Pillar 3 disclosure

Risk Report

May 2013



[This page intentionally left blank.]



Table of contents

Chapter I – Background information

Introduction	7
Structure of Basel II	
Scope of the document	7
Disclosure requirements in K&H	
Principles of disclosure	
Frequency and place of disclosure	9
Content of disclosure	9
Scope of disclosure	9
Legal structure of K&H	
K&H Group structure	
Organizational structure	

Chapter II - Capital adequacy

Group risk & capital strategies	
Risk policy	
Capital policy	
Basics of risk management	
Capital structure	
Capital structure	
Solvency	
Solvency for K&H Bank	
Capital adequacy under Pillar 2	

Chapter III - Risk governance and risk management in K&H

Risk governance	17
Risk governance model in K&H	
Complete risk governance structure in K&H	
Risk management	
Principles of risk management in KBC Group	
Role of 'line management'	22
Role of 'value and risk management'	
Value and Risk Management Division (VRM)	
Tasks of VRM	
Structure of VRM	24
Credit Risk Department	
Market and Liquidity Risk Department	
Non-financial Risk Department	
Integrated Value and Risk Department	
Risk management process	
Process steps	

Chapter IV – Remuneration policy

Chapter V - Credit risk



Credit risk management	32
Definition	
Framework for credit risk management governance in KBC	
Credit risk governance	
Responsible organizational units in K&H	
Consumer Credit Management Directorate	
Corporate and SME Credit Management Directorate	
Rating systems	
Further steps of credit management	38
Credit risk monitoring	
Credit risk limits	
Credit risk evaluation & advice	39
Credit risk reporting	39
Credit risk response	40
Loan loss allowances	40
Corporate segment	41
SME segment	41
Consumer segment	
Disclosures	42
Credit risk capital charge	44
Approaches	44
Calculation of capital charge	44
Counterparty credit risk	
Credit risk mitigation applied during the calculation of capital requirement	47
Internal rating models	49
Structure of the internal rating models	
Probability of Default (PD) models	
Loss given default (LGD) and Exposure at default (EAD) models	50
Using rating models in internal processes (use test)	51

Chapter VI - Market (trading) risk

Trading risk management	
Definition	
Governance of trading risk management	
Process of trading risk management	
Detection and identification	
Measurement	53
Analyze and advice	53
Reporting	54
Response	54
Capital charge for market risk	

Chapter VII - Operational Risk

Operational risk management	
Definition	
Principles of operational risk management in KBC Group	
KBC framework for operational risk management	
Implementing the framework in KBC Group entities	
Operational risk governance	
Framework of risk governance in KBC Group	
Key players in operational risk governance	
Operational risk governance in K&H	
Risk Report – FY2012	



Building blocks of operational risk management	
Detection and identification	
Measurement	
Monitoring / Limit setting	60
Analyze and advice	
Reporting	61
Response	61
Capital charge for operational risks	
Approach	
Calculation of capital charge	

Chapter VIII - ALM risk

ALM risk management	
Definition	
Governance applicable to ALM risk management	
Process of ALM risk management	
Detection and identification	
Measurement	
Analyze and advice	
Reporting	
Response	

Chapter IX - Liquidity risk

Liquidity Risk Management	
Definition	
Scope of liquidity risk management in KBC Group	
Governance of liquidity risk management in KBC Group	
Key players in liquidity risk management	
Process of liquidity risk management	70
Detect and identify	
Measure	
Monitor & limit settings	
Analyze and advice	
Reporting	
Response	71

Chapter X - Appendix

ppendix



List of figures

Figure 1: Basel II capital framework	7
Figure 2: Functional structure of K&H	12
Figure 3: Structure of K&H Value and Risk Management Division	
Figure 4: Risk management process	28
Figure 5: Schematic figure on the definition of operational risk	

List of tables

Table 1: Structure of K&H Leasing Group	10
Table 2: Scope of full consolidation within K&H Group	11
Table 3: Available regulatory capital of K&H Bank	15
Table 4: Capital adequacy of K&H Bank under Pillar 1	16
Table 5: Gross remuneration broken down by division (K&H Bank)	30
Table 6: Remuneration of persons in management position (K&H Bank)	
Table 7: Deferred remuneration of persons in management position (K&H Bank)	
Table 9: Changes in value adjustments and provisions during the year	42
Table 10: Lending portfolio of K&H Bank affected by loan loss allowances per asset class	
Table 11: Lending portfolio of K&H Bank affected by loan loss allowances per continent	43
Table 12: Lending portfolio of K&H Bank affected by loan loss allowances per country	43
Table 13: Lending portfolio of K&H Bank affected by loan loss allowances per sector	44
Table 14: Capital requirements for credit risk of K&H Bank	44
Table 15: Capital requirements of the lending portfolio of K&H Bank per asset class	45
Table 16: Capital requirements for counterparty credit risk of K&H Bank	46
Table 17: Counterparty credit risk of K&H Bank per maturity	46
Table 18: Counterparty credit risk of K&H Bank per continent	46
Table 19: Counterparty credit risk of K&H Bank per sector	47
Table 20: Credit risk mitigation of K&H Bank per asset class	48
Table 21: Guarantors name and their ratings per guarantee type	
Table 22: Net exposure after credit risk mitigation of K&H Bank per asset class (standard method)	
Table 23: Rating models	
Table 24: KBC master-scale for non-retail client rating	50
Table 25: Average risk weight in IRB portfolio	
Table 26: Average LGD and CCF for retail pools	
Table 27: Average LGD per asset class	
Table 28: Capital requirements for market risk of K&H Bank	
Table 29: Stress testing results of banking book positions	
Table 30: Scope of consolidation and participations (part 1)	
Table 31: Scope of consolidation and participations (part 2)	
Table 32: Breakdown of the lending portfolio of K&H Bank by maturity and asset classes	
Table 33: Breakdown of the lending portfolio of K&H Bank by continents and asset classes	
Table 34: Breakdown of the lending portfolio of K&H Bank by countries and asset classes	
Table 35: Breakdown of the lending portfolio of K&H Bank by sectors and asset classes	
Table 36: Breakdown of the lending portfolio of K&H Bank affected by loan loss allowances by sectors and	
classes (exposures pre credit conversion factors)	
Table 37: Breakdown of the lending portfolio of K&H Bank affected by loan loss allowances by sectors and	
classes (values adjustments and provisions)	79



Chapter I – Background information

Introduction

Structure of Basel II

Basel II Capital Accord is an international initiative with the purpose to implement a more risk sensitive framework for the assessment of risk for the calculation of regulatory capital, i.e. the minimum capital that the institution must hold. The intention is also to align the actual assessment of risk within the institutions with the assessment of the regulatory capital by allowing use of internal models.

Basel II aims at improving the stability and soundness of the financial system by more closely linking capital requirements to risks and by promoting a more forward-looking approach to capital management. It contains a detailed set of minimum requirements to assure the conceptual soundness and integrity of the internal assessment.

With Basel II, the Basel Committee has abandoned the 1988 Capital Accord's "one-size-fits-all" method of calculating minimum regulatory capital requirements and introduced a three-pillar concept that seeks to align regulatory requirements with the economic principles of risk management.

The Basel II framework is based on three pillars:

- Pillar 1 defines the regulatory minimum capital requirements by providing rules and regulations for measurement of credit risk, market risk and operational risk. This capital demand has to be covered by regulatory own funds.
- Pillar 2 addresses the bank's internal processes for assessing overall capital adequacy in relation to risks (ICAAP). Pillar 2 also introduces the Supervisory Review and Evaluation Process (SREP), which assesses the internal capital adequacy of credit institutions by the regulators.
- Pillar 3 focuses on minimum disclosure requirements, covering the key pieces of information required to assess the capital adequacy of a credit institution including risk and capital management.

Basel II Capital Framework			
Pillar 1 Minimum Capital Requirements	Pillar 2 Supervisory Review Process	Pillar 3 Market Disclosure	
 Different approaches and minimum requirements Credit risk Operational risk Market risk 	 Addresses a bank's internal capital adequacy assessment process (ICAAP) Considers additional risks Capital buffers and targets 	Regular disclosure to the market covering both qualitative and quantitative aspects of capital adequacy and risk management	

Figure 1: Basel II capital framework

Scope of the document

This document gathers together the elements of the disclosure foreseen by the third Pillar of the Basel II framework and the corresponding EU directives dispositions, and also its transposition into the Hungarian legislation. Consequently, in this report, K&H discloses a description of the different risk types in Pillar 1 and the management of these risks and capital in accordance with the Pillar 3 rules. The document is organized as outlined below.

First it gives a brief summary how K&H complies with the disclosure requirements. After that an overview is given concerning the K&H Group structure from legal and organizational aspects.

Risk Report – FY2012 Document version: v1.0 (2013.05.13) Page 7/79



Secondly this disclosure aims to explain the overall risk and capital management strategies in KBC Group (and thus in K&H as well) and how K&H relates risk to the appropriate level of capital, then it details the capital structure of K&H Group. It also provides an overview regarding the capital adequacy and solvency of K&H.

Third main chapter deals with the description of risk governance and the risk management process applied in K&H Group and details the tasks and responsibilities of the organizational units and committees concerned.

Finally this document details more specifically the credit, market and operational risks and sets out the risk management framework, monitoring processes and key mitigation initiatives with respect to these specific risk types. This disclosure is extended with chapters related to remuneration policy, liquidity and ALM risk management.

Please note, however, that liquidity aspects are not covered fully by this disclosure. Further details and disclosure of risk, liquidity and capital management are presented in the Annual Report in accordance with the international financial reporting standards (IFRS).

Disclosure requirements in K&H

K&H has committed itself to comply with the Pillar 3 requirements as laid down in EU Directive 2006/48/EC and in the Hungarian legislation. To meet the disclosure requirements stipulated in Article137/A of ACIFE¹, K&H prepares a document with the contents prescribed by Gov. Decree 234/2007 in the form of a special *'Risk Report'*.

Principles of disclosure

In line with its general communication policy, K&H aims to be as open as possible in communicating with the market about its exposure to risk. Value and risk management information is therefore provided in a separate section of our Annual Report and - even more extensively - in this document.

This specific Pillar 3 document is drawn up according to the disclosure requirements of the Capital Requirements Directive (CRD) (and as transposed into Hungarian legislation), and is aimed at meeting the market's needs as much as practicable. K&H considers that the disclosure requirements as laid down by Annex XII of the Directive are neither proprietary nor confidential.

K&H may omit one or more of the disclosures listed in the EU Directive, if K&H considers that the information provided by such disclosures is not, in the light of the criterion specified in Annex XII, Part 1, par. 1 of CRD (and in the Hungarian legislation), to be regarded as material.

Moreover, in this specific Pillar 3 report, requirements are incorporated if they are deemed relevant for K&H. Accordingly, in order to focus on what is relevant for the market, requirements that are not applicable for K&H are not mentioned in this document. However, K&H will pay attention to the legitimate interest of its customers and, if appropriate, review its policy.

As the Pillar 3 disclosures are intended to be market-driven, K&H plans to follow sound market practices as these develop in future and will consequently consider, when appropriate, extending the level of information disclosed and, if required, will review its initial formal policy on Pillar 3 disclosures.

The Bank shall disclose the fact of and the reason for refraining from disclosing any information which is deemed as proprietary or confidential according to the law, and shall disclose any associated information that is not deemed as proprietary or confidential.

¹ Act No. CXII of 1996 "on credit institutions and financial enterprises" (ACIFE)



Frequency and place of disclosure

K&H will prepare the Risk Report once a year within 15 (fifteen) days counted from the approval of the Annual Report. This specific Pillar 3 document is available in English (and Hungarian) on the K&H corporate website (<u>www.kh.hu</u>). The Risk Report is made for the date relevant to the last day of the financial year as a balance sheet date similarly as the Annual Report.

Simultaneously with publishing the report on K&H corporate website, the Bank will send the Risk Report to HFSA and the regulator may also publish it on its website.

Risk Report will be updated on a yearly basis. Disclosure of the qualitative information is based on the situation at the end of the previous year. Consequently, K&H's next Pillar 3 disclosure is scheduled for the middle of May 2014 covering the financial year 2013.

Depending on market needs, K&H may however decide to provide more updates.

Content of disclosure

K&H assesses that the mandatory Pillar 3 disclosures as laid down by the CRD are sufficient to explain the risk profile and capital adequacy position of K&H. K&H will, in the initial phase, disclose only the information as laid down in Annex XII of the CRD and in its transposition into Hungarian legislation (234/2007 Gov. Decree).

Some of the information provided coincides with the information required under HAS and is provided in the relevant sections of the Annual Report. The information and data required by the Pillar 3 disclosures requirements, and which are already published for HAS, are repeated, so as to ensure the completeness of and easy access to the disclosures in order not to compromise on the readability of this document.

The information and data required by the Pillar 3 disclosures are verified and reviewed following a similar process as for the financial statements to the exception of an external audit review. Thus the disclosures have been checked for consistency with other existing risk reports and subjected to a final screening by the senior managers to ensure its overall quality.

Scope of disclosure

The current Risk Report is prepared for K&H Bank on individual basis, however detailed information is also provided regarding the structure of K&H Group. The Risk Report contains information and figures for 31/12/2012, audited in the course of the preparation of the Annual Report.



Legal and organizational structure

The K&H Group is not only a universal commercial bank and a major player in the Hungarian market but also part of the KBC International Bank - and Insurance Group. As such the activities of the K&H cover a wide range, including the retail, corporate and the professional money market segments.

Legal structure of K&H

Kereskedelmi és Hitelbank Bank Zrt. (K&H Bank) is a limited liability company incorporated in the Republic of Hungary. K&H Bank and its subsidiaries (referred collectively as K&H Group) provide a full range of banking services through a nation-wide network of more than 220 branches. K&H Bank is a legal successor of ABN AMRO Magyar Bank Rt. (ABN AMRO Hungary).

The parent company of K&H Bank Zrt. is KBC Bank N.V. (Belgium) as the sole shareholder. Since 2001, KBC Bank N.V. is the controlling shareholder. The ultimate parent is KBC Group N.V. holding company which also possesses KBC Insurance N.V. who is the parent company of K&H Insurance. Therefore K&H Insurance is not part of the K&H Group (K&H Bank itself does not have shares in the insurance company) although the activities of K&H Bank and K&H Insurance are inter-linked at several points (e.g. governance, strategies, distribution channels, etc.). Other K&H Group entities are direct or indirect subsidiaries of K&H Bank.

K&H Group structure

K&H Group can be divided into the following three main parts:

- Bank
- Leasing group
- other subsidiaries

The "Leasing group" of K&H Group currently includes 6 legal entities. As a result of the integration of member companies and the optimization of their activities, the following businesses have been deemed active since April 2002 (i.e. those entities that are expected to increase the Leasing group's portfolio)²:

Structure of the K&H Leasing group		
Company	Main activity	Business line
K&H Autópark Kft.	Operative leasing, fleet management (rental)	Cars, trucks
K&H Eszközlízing Kft.	Operative leasing (rental)	Other assets
K&H Ingatlanlízing Zrt.	Financial leasing	Real estate
K&H Alkusz Kft.	Insurance Brokerage	Brokerage
K&H Lízingház Zrt.	Operative lease	Other assets
K&H Lízing Zrt.	Finance lease	Cars, trucks

Table 1: Structure of K&H Leasing Group

In case of K&H Group, the "other subsidiaries" contains entities that don't do any lending activity. These subsidiaries include:

- > K&H Befektetési Alapkezelő Zrt.
- K&H Equities Zrt.

Risk Report – FY2012 Document version: v1.0 (2013.05.13) Page 10/79

² The companies indicated with grey and italic in the Leasing Group are passive (K&H Lízing Zrt., K&H Lízingház Zrt.) These entities do not conclude new contracts; their portfolios will gradually run out over the next few years, or they will be merged into an active company, or they will be wound up (as they have no "live" portfolio). Liquidation of K&H Lízingház Zrt. started in May, 2010.



➢ K&H Csoportszolgáltató Kft.

In the case of companies within the scope of Section 90.(2) of the Act on Credit Institutions and Financial Enterprises (Hpt.), the transfer of regulatory capital and the repayment of obligations are allowed. In sum the following companies were pertaining to the scope of full consolidation at year end:

Scope of full consolidation in K&H Group				
Company	Ownership (direct investment, mln HUF)	Planning unit?	Functionalit y	Classification according to ACIFE
K&H Bank Zrt.	KBC Bank N.V. (Belgium, 100.00%)	yes	active	PIBB ³
K&H Befektetési Alapkezelő Zrt.	K&H Bank Zrt. (100.00%, 850.0)	yes	active	PIBB
K&H Faktor Zrt.	K&H Bank Zrt. (100.00%, 450.0)	yes	active	PIBB
K&H Equities Zrt.	K&H Bank Zrt. (100.00%, 4 771.2)	yes	active	other
K&H Csoportszolgáltató Kft.	K&H Bank Zrt. (100.00%, 60.0)	yes	active	additional
K&H Autópark Kft.	K&H Bank Zrt. (100.00%, 10.0)	yes	active	operative leasing
K&H Alkusz Kft.*	K&H Bank Zrt. (100.00%, 22.9)	yes	active	PIBB
K&H Lízing Zrt.	K&H Bank Zrt. (100.00%, 50.0)	yes	active	PIBB
K&H Ingatlanlízing Zrt.	K&H Bank Zrt. (100.00%, 50.0)	yes	active	PIBB
K&H Eszközlízing Kft.	K&H Bank Zrt (100.00%, 50.0)	yes	active	operative leasing

Table 2: Scope of full consolidation within K&H Group

More details regarding the scope of consolidation and other participations of K&H Bank can be found in the <u>appendix</u>.

Since only K&H Bank is within the scope of the current Risk Report the figures throughout the document are indicating the exposures of K&H Bank on standalone basis exclusively.

Organizational structure

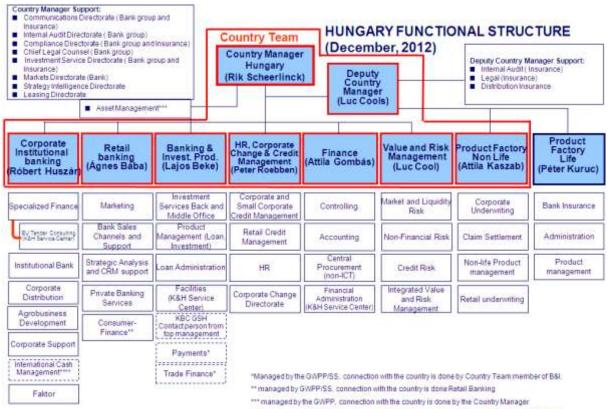
The organizational structure changed with the implementation of the 'Next Project' in January 2007. This project has not impacted the legal structure of the KBC Group and its entities but it reformed the organizational structure in KBC Group (including K&H Group) which was based on four principles:

- A focus on 'distribution' to leverage future competitive advantages and the integration of retail banking, network-driven private banking and insurance activities in local geographic areas into single business units, which will make up the backbone of this competitive advantage.
- The strengthening of the international dimension of the group and the explicit separation of 'Belgian activities' from 'Head Office' functions to ensure this objective is met.
- The delegation of clear accountability for performance to the business units, whilst ensuring strict compliance with Group Standards and effective Group Steering.
- The enhancement of 'lean processing' by taking advantage of group scale by grouping manufacturing activities into product factories and support operations into shared services.

³ The term "PIBB" covers credit institutions, financial enterprises, investments firms, and insurance companies all together.



The functional structure of K&H Group at year end is indicated in the chart below.



****managed by GWPP/SS, connection with the country is done by Corporate Institutional Banking

Figure 2: Functional structure of K&H



Chapter II – Capital adequacy

Group risk & capital strategies

In this chapter a brief overview of KBC's general strategies with respect to capital and risk management is provided. These basic fundaments are applied throughout the KBC Group and provide a general framework for management decisions within KBC group entities thus in K&H Group as well.

Risk policy

KBC Group addressed core issues and defined general strategic conditions for the organization based on its fundamental attitude toward risk and risk management. For this reason, a group-wide strategy and policy are formulated regarding risk and capital.

In KBC Group, the following high-level policies constitute the fundament of risk strategy:

- Maintain an environment in which all significant and material risks are identified, assessed, controlled, managed, reported, and monitored
- Guide risk taking activities by an independent oversight with clearly established responsibilities and accountability
- > Follow an open risk culture which is designed to effectively facilitate timely risk mitigation
- > Optimize risk-return in a controlled manner at high standards

Capital policy

Supplementing the aforementioned risk policies, the capital strategy in KBC Group consist the followings:

- Create lasting value for its shareholders which means putting KBC Group's capital to its most effective use by generating maximum returns on the risks taken and avoiding an excess of unused capital
- Compliance with the constraints set on KBC Group's capital base by regulators and rating agencies
- Maintain capital adequacy whilst taking into account a prospective view of KBC Group's business evolution over one year and beyond as part of the strategic business and capital planning process
- Ensure that KBC Group is capitalized at all times to cover all material risks up to a highly set target solvency level.

Basics of risk management

In accordance with the policies above, the following basic principles form the foundation of risk management at KBC Group:

- A single, coherent approach should be taken to value, risk and capital management
- A single, global, risk governance model applies to all entities according to the proportionality principle
- Value and risk management operates independently of the line having an advisory, supporting and monitoring duty
- KBC Group implements new risk management techniques as soon as they are considered to be industry standards

Risk Report – FY2012 Document version: v1.0 (2013.05.13) Page 13/79



Capital structure

The amount and quality of the capital of K&H Group is subject to rules, guidelines and/or expectations from many different stakeholders such as regulators, shareholders, fiscal authorities and K&H management. In this chapter we describe the composition of K&H's available regulatory own funds under the first pillar of Basel II.

Capital structure

Regulatory available capital (also referred as regulatory own funds) is divided into Tier 1 and Tier 2 Capital. Tier 1 Capital primarily consists of shareholders' equity plus other capital instruments acceptable to the Hungarian law, less prescribed negative elements. Tier 2 Capital is comprised primarily of hybrid and debt instruments acceptable to the Hungarian legislation less any prescribed negative elements. Total regulatory capital is the aggregate of Tier 1 and Tier 2 Capital minus other deductions. A detailed breakdown of K&H Bank's Tier 1 and Tier 2 Capital is provided hereafter.

ELEMENTS OF REGULATORY CAPITAL	min HUF
TIER 1 - BASE CAPITAL	179 118
POSITIVE ELEMENTS OF BASE CAPITAL	190 847
(1) Capital items recognized as base capital	164 157
Registered capital paid in	140 978
Capital reserve	23 179
(2) Reserves recognized as base capital	18 517
General reserve	18 517
Profit reserve	0
Part of tied-up reserve recognizable as base capital	0
Balance sheet P&L certified by statutory auditor	0
(3) General risk provisions recognized as base capital (up to 1.25 % of total assets)	8 173
General risk provisions	10 034
(-) General risk provision tax	-1 861
(4) Base loan capital	0
NEGATIVE ELEMENTS OF BASE CAPITAL	-11 729
(-) Intangible assets	-11 729
(-) Above-limit part of base loan capital	0
(-) Risk provision and impairment deficit (without general risk provision)	0

TIER 2 CAPITAL	15 868
POSITIVE ELEMENTS OF TIER 2 CAPITAL	15 868
Part of base loan capital recognizable as Tier 2 capital	0
Valuation reserves	0
IRB impairment and provision surplus	0
Tier 2 Ioan capital	0
Subordinated loan capital	15 868
Preferential shares, authorizing payment in profit-making years of yields unpaid in	
previous year(s), registered and paid in, not yet redeemed	0
Bonds convertible to shares	0
NEGATIVE ELEMENTS OF TIER 2 CAPITAL	0
(-) Above-limit part of subordinated loan capital and preferential shares, authorizing	
payment in profit-making years of yields unpaid in previous year(s), registered and	
paid in, not yet redeemed	0
(-) Above-limit part of Tier 2 capital	0



DEDUCTIONS FROM REGULATORY CAPITAL	-6 826
(-) Due to constraint on investments and capital loans in PIBB	-1 211
(-) IRB impairment and provision deficit, and expected loss on IRB participations	-4 216
(-) Limit overruns due to investment constraints	-1 399
(-) Limit overrun due to constraint on legal lending limit	0

REGULATORY CAPITAL SERVING THE COVERAGE OF FINANCIAL AND INVESTMENT SERVICE ACTIVITIES	min HUF
Regulatory capital (Tier 1 + Tier 2) BEFORE deductions	194 986
Deductions from regulatory capital	-6 826
of which: (-) Deductions from Tier 1 capital	-6 271
of which: (-) Deductions from Tier 2 capital	-556
Regulatory capital (Tier 1 + Tier 2) AFTER deductions	188 160
from which TIER 1 CAPITAL after deduction	172 847
from which TIER 2 CAPITAL after deduction	15 312
Own funds for general solvency purposes	188 160

Table 3: Available regulatory capital of K&H Bank

Solvency

This section elaborates on K&H Group's solvency risk. Solvency risk is the risk that the capital base of a financial institution might fall below an acceptable level. In practice, this entails checking solvency against the regulatory and in-house minimum solvency ratios set by the stakeholders of the company.

Solvency for K&H Bank

In accordance with the Hungarian law, K&H Group must have a minimum regulatory capital amount higher than 8% of risk weighted assets. In the course of the annual SREP, the Supervisory Authority set an additional capital requirement, proportionate to the Pillar 1 capital requirement.

The Bank takes this requirement into consideration as well when preparing its detailed budget and creates further reserves in order to have sufficient guarantee capital in case of a HUF weakening or other unexpected events. The Bank reports its capital adequacy situation to PSZÁF each month and also prepares monthly forecasts to the Capital and Risk Oversight Committee (CROC) of the Bank. When needed, the Bank's Executive Committee decides over the necessary steps to be taken (e.g. capital increase, dividend payment etc.).

Here below an overview is provided regarding the capital adequacy of K&H Group.

CAPITAL ADEQUACY under PILLAR 1		
RISK WEIGHTED ASSETS (RWA)	min HUF	
Risk weighted assets of credit risks ('internal rating based approach', IRB)	1 207 200	
Risk weighted assets of market risks ('standardized measurement approach', SMA)	26 580	
Risk weighted assets of operational risk ('the standardized approach', STA)	223 639	
Risk weighted assets of settlement and delivery risk	0	
TOTAL RISK WEIGHTED ASSETS	1 457 418	
REGULATORY CAPITAL REQUIREMENTS (8% of RWA)	mIn HUF	
Capital charge for credit risks (credit counterparty dilution and open account risk)	96 576	

Capital charge for credit risks (credit, counterparty, dilution and open account risk)	96 576
Capital charge for market risks (position, exchange rate and commodities risk)	2 126
Capital charge for operational risk	17 891
Capital charge for settlement and delivery risk	0
TOTAL REGULATORY CAPITAL REQUIREMENTS	116 593



AVAILABLE REGULATORY CAPITAL	min HUF
Tier 1 capital after deductions	172 847
Tier 2 capital after deductions	15 312
TOTAL AVAILABLE REGULATORY CAPITAL	188 160

CAPITAL ADEQUACY	min HUF
Surplus of regulatory capital	71 566
SOLVENCY	Ratio
Capital adequacy ratio	12.91%
Tier-1 ratio	11.86%

Table 4: Capital adequacy of K&H Bank under Pillar 1

Capital adequacy under Pillar 2

The three-pillar model of Basel II and the new Capital Requirements Directives place increased emphasis on risk management in addition to providing guidelines for the calculation of minimum capital requirements and defining extended disclosure requirements. Financial institutions are thus faced with the challenge of developing internal procedures and systems in order to ensure that they possess adequate capital resources in the long term with due attention to all material risks. In the international discussion, these procedures are referred to collectively as the Internal Capital Adequacy Assessment Process (ICAAP).

The methodology of internal calculations may and usually will differ from that of minimum capital requirement calculations set out in the CRD for regulatory purposes. Furthermore, beyond the regulatory minimum capital requirements for credit, market and operational risks captured in Pillar 1 of Basel II, institutions are also required to calculate the adequate capital for all relevant risks under the framework of Pillar 2 along their internal procedures.

KBC's view on ICAAP

KBC considers ICAAP as the ideal steppingstone to gradually steer the whole Group towards the use of solid risk management processes. However the ICAAP should not be seen as a regulatory burden but plays a crucial role in realizing this awakening. Thus KBC Group considers it very important to have a well-founded ICAAP approach. As a consequence, a multi-dimensional view (time, scenarios, capital types, and business scope) was taken in line with best practices in the financial sector.

KBC developed a group-wide ICAAP process in 2007. This process uses internal models to measure capital requirements internally, more specifically economic capital⁴. This ensures KBC's target solvency level associated with predefined confidence level of economic default.

Process of ICAAP in KBC Group

The ICAAP process in KBC assesses both the current and future capital situation. To assess the latter, a three-year forecast is drawn up for required and available capital, according to a basic scenario that takes account of anticipated internal and external growth, and according to various alternative scenarios with a minimum probability of approximately 1 in 25 years. In addition, contingency plans are drawn up that might improve KBC's solvency under more difficult circumstances.

⁴ The concept of economic capital differs from regulatory capital in the sense that regulatory capital is the mandatory minimum level of capital the regulators require to be maintained while economic capital is the best estimate of required capital that financial institutions use internally to manage their own risk and to allocate the cost of maintaining regulatory capital among different units or entities within the organization.



Chapter III – Risk governance and risk management in K&H

Risk governance

Risk governance is integral to a corporation's complete process of governance. It describes the roles and responsibilities that relate to the set-up and working of risk management.

Robust risk management requires a clear definition of roles and responsibilities in its set-up and working. The way risks are governed should be aligned to the general corporate governance process. Essential for good practice risk governance is the existence of an effective risk management process, ensuring that all the material risks of the institution are addressed.

KBC's value and risk management governance model seeks to define the responsibilities and tasks of various bodies and persons within the organizations with a view to ensuring the sound management of value creation and all the associated risks to which the banking and insurance businesses are exposed.

Risk governance model in K&H

The governance model in K&H defines the responsibilities and tasks required to manage value creation and all the associated risks. K&H Group's risk governance model – similarly to KBC Group standards – is organized in three tiers:

Tier I: Overarching company and risk committees

These committees concentrate on global risk management and on monitoring value creation and capital adequacy for the entire group.

These are the Board of Directors (BoD), assisted by the Audit, Risk and Compliance Committee (ARCC), the Executive Committee (EXCO), the Country Team (CT), the Capital and Risk Oversight Committee (CROC) and the Crisis Committee (CrisCo).

Tier II: Specialized risk councils

These councils concentrate on maintaining the group-wide framework for one particular type of risk or cluster of activities and monitor the associated risk management process. The risk councils are composed of representatives from line management and the local Value and Risk Management (VRM).

These are the Credit Risk Councils (CRCs), Trading Risk Council (TRC) and Operational Risk Councils (ORCs).

Tier III: Line management and activity-specific committees

Line management and activity-specific committees have primary responsibility for value and risk management. Line management ensures that the risk management framework relating to the business is embedded in the business through policies and procedures. It is also entrusted with the task of developing transactional risk models.

The local Value and Risk Management (VRM) measures risks, regulatory and economic capital and value creation for all business lines and reports its findings to line management. It

Risk Report – FY2012 Document version: v1.0 (2013.05.13) Page 17/79



is also responsible for maintaining and developing portfolio models, as well as for validating all models (both transactional and portfolio models). In this respect, there is a clear segregation of responsibilities within K&H, as validating staff is different from modelling staff.

In addition to these three tiers, some other parties are also involved in risk governance within K&H Group.

The **Internal Audit Department (IAD)** is responsible for audit planning and audits the compliance of the risk management framework with legal and regulatory requirements, the efficiency and the effectiveness of the risk management system and its compliance with the risk management framework, as well as the way in which line management handles risks outside this formal framework.



Complete risk governance structure in K&H

A detailed description regarding the complete governance structure of K&H Group can be found hereafter.

Tier I: Overarching company and risk committees

Board of Directors (BoD) is the legal representative and highest managing body of the Bank. Only natural persons shall become members of the Board. The Board membership is not less than 5, but not more than 11. Board members are appointed by the sole shareholder. At least two of the directors shall be employed by the Bank. At least two of the directors shall be Hungarian nationals with permanent residence in Hungary for at least one year. The BoD elects its chairman and appoints the chief executive officer of the Bank.

The BoD is responsible for the definition of a long-term Bank's Strategy and manages and monitors the operations of the Bank.

The Board – in principle – holds 4 meetings a year. Additional meetings are held whenever the interest of the company demands. A BoD meeting has a quorum if attended by more than half of all members. A simple majority of votes is required to pass resolutions, except for cases where the Act prescribes at least 80 % of the votes. In practice, resolutions are passed by consensus.

Within the Board of Directors, two committees have been set up: the Audit, Risk and Compliance Committee, and the Remuneration Committee.

The Audit, Risk and Compliance Committee (ARCC) is a discussion forum for the Bank's management, members of the Board of Directors delegated to the Committee as well as internal auditors of K&H and the shareholders, where they can discuss risk issues by an adequate and effective exchange of information. Committee meetings provide a good opportunity for attendees to consider issues associated with the audit activity and take action as necessary.

The Audit, Risk and Compliance Committee assists the Board of Directors by supervising, on behalf of the Board, the integrity, efficiency and effectiveness of the internal control measures and the risk management in place, paying special attention to correct financial reporting, and overseeing the company's processes to comply with laws and regulations.

The **Remuneration Committee (RC)** approves the Bank's remuneration policy as well as the salaries of senior managers of the Bank. (Other benefits in excess of salaries are regulated by the Bank's remuneration policy.)

The management of K&H subsidiaries (Group members) is independent in legal terms. However, adherence to a common Group strategy is ensured by the presence of members of K&H's Board of Directors on the Supervisory Boards of individual subsidiaries.

The Board of Directors and the Audit, **Risk and Compliance** Committee have an important role to play in value creation and risk governance. Regular reporting to the Audit, **Risk and Compliance** Committee ensures that there is an ample flow of information to the relevant members of the Board over the course of the year.

The **Executive Committee (EXCO)** is the body in control of the operations of the Bank and a decision-making and consulting forum for the top management of the Bank. This is an executive body responsible for the implementation of Group strategy in all business segments.

The Executive Committee is responsible for the implementation of the value and risk management strategy, and outlines the structure and makes the necessary resources available to allow the risk management tasks to be carried out. A Chief Risk Officer has been appointed within the EXCO and entrusted with the specific task of supervising risk management and the internal control structure. The

Risk Report – FY2012 Document version: v1.0 (2013.05.13) Page 19/79



Executive Committee is always informed about the topics raised on the below mentioned Risk Committee through the ratification of the meeting minutes.

The Executive Committee is responsible for managing the Group in line with the general strategy set by the Board of Directors. The EXCO has 7 members since June 2010 (6members until then). Its members are appointed by the Board of Directors.

Capital and Risk Oversight Committee (CROC) is to assist the ExCo of K&H Bank Group with the operation, implementation and application of a(n) overall risk management framework that meets the expectations and objectives of the internal and external stakeholders and that complies with the prevailing laws and regulations. The CROC is the single integrating committee on risk and capital matters supporting (and leveraging the time) of the ExCo of K&H Bank Group. The CROC is supported by one or more Risk Councils which act as advisory forums for specific risk areas. The committee is chaired by the Chief Risk Officer.

Crises Committee (CrisCo) is a committee to manage preparations for risk events (crisis) significantly threatening bank operations, to monitor the status of related tasks, and to take over control whenever a crisis actually occurs, manage decision making, as well as internal and external communication and give instructions and monitor the execution of the individual Business Continuity Processes (BCPs) to be followed in the case of the given crisis event. The committee is chaired by the Chief Risk Officer.

Tier II: Specialized risk councils

• Credit risk councils (CRCs). The CRC role is to assist the ExCo and the CROC of K&H Bank Group with the operation, implementation and application of a credit risk management framework that meets the expectations and objectives of the internal and external stakeholders and that complies with the prevailing laws and regulations The CRCs are the basic pre-discussion and advisory forum for all credit risk related activities in K&H Bank Group with close collaboration with the Line Management being the primary responsible and accountable for credit risk management. CRCs are chaired by the Chief Risk Officer of the Bank.

Trading risk council (TRC). The TRC role is to assist the ExCo and the CROC of K&H Bank Group with the operation, implementation and application of a trading risk management framework that meets the expectations and objectives of the internal and external stakeholders and that complies with the prevailing laws and regulations The TRC is the basic pre-discussion and advisory forum for all trading risk related activities in K&H Bank Group with close collaboration with the Line Management being the primary responsible and accountable for trading risk management.TRC is chaired by the Chief Risk Officer of the Bank.

• Operational Risk Councils (ORCs) are primary organized along main business processes. The ORCs' role is to assist the ExCo and the CROC of K&H Bank Group with the operation, implementation and application of the operational risk management framework that meets the expectations and objectives of the internal and external stakeholders and that complies with the prevailing laws and regulations. The ORCs are the basic pre-discussion and advice seeking forums for all operational risk related activities with close collaboration with the Line Management being the primary responsible and accountable for Operational risk management. The councils are chaired by the senior line managers.

Tier III: Line management and activity-specific committees

 New and Active Products Process (NAPPs). The main goal of setting up these processes (successor of NAPCs) were to establish across the whole K&H Group a smooth but robust and transparent process for approving new and regularly reviewing existing products whereby

> Risk Report – FY2012 Document version: v1.0 (2013.05.13) Page 20/79



commercial issues are balanced against risk and operational issues. No new product may be offered to KBC clients unless all significant risks have been properly analysed, are duly mitigated; and the residual risks are accepted. All existing products that are still being offered are reviewed at regular intervals to make sure that they are still appropriate from a commercial and risk management perspective in an ever changing world. Special attention is being paid to protecting the bank against claims for miss-selling of products.

- Retail Credit Committee (RCC). This committee is responsible for approving consumer credit files with a total exposure of up to 100m HUF (the threshold is lower for higher risk). The RCC is chaired by the Head of Retail Credit Management.
- **National Credit Committee (NCC).** This committee is responsible for approving corporate and SME credit files with a total Group exposure of up to 30m EUR (the threshold is lower for higher risk). The NCC is chaired by the Head of Credit Management Division.
- **National Credit Sub-Committee (NCSC).** This committee is responsible for approving corporate and SME credit files with a total Group exposure of up to 15m EUR (the threshold is lower for higher risk). The NCSC is chaired by the Head of Corporate Credit.
- Retail Committees (RCs). This committee is responsible for all cross-company distribution channels, sales and marketing issues and for the co-ordination of product factories and pricing strategies regarding Consumer and SME clients. The RC is chaired by the Head of Retail Banking Division.
- Retail Portfolio Committees (RPCs). This committee is a general decision-making body responsible for making decisions on products for the retail and SME segments with a main focus on introduction of new products, services, modification of old products, pricing and campaigns, budgets and planning, cooperation with product factories, distribution topics. It constitutes three types of committees: Housing, Mobility and Payments Portfolio Committee, Saving and Investments Portfolio Committee, and SME Portfolio Committee. The RPCs are chaired by the heads of Marketing Directorate in line with the three Portfolio Committees.
- **Corporate Institutional Committee (CIC).** This committee is a general decision-making body responsible for making decisions on about issues and topics related to corporate activities with a main focus on introduction of new products, services, modification of old products, pricing and campaigns, budgets and planning, cooperation with product factories, distribution topics. The CIC is chaired by the Head of Corporate Institutional Banking Division.

Further to the above-mentioned committees, new governing bodies have been introduced since January 2007 when the 'Next Project' (a strategic exercise undertaken at KBC Group) was implemented.

As a result of this project, Central European banking and insurance entities are grouped together in the Central Europe Business Unit, which is managed by a CEO who sits on the Executive Committee of KBC Group. The relevant new governing bodies for K&H are:

- Country Team Hungary (CT-H). This is a group of the top managers of K&H Bank and K&H Insurance who are in the key managerial positions in Hungary (members of the Board of Directors or persons holding other key top managerial positions). The goal of the Country Team is the improvement of mutual communication among managers and coordination of key activities of KBC Group in Hungary. Country Teams are headed by a Country Manager, who reports to the CEO of the Central Europe Business Unit.
- Management Committee Central & Eastern Europe and Russia (MCCEER). The goal of the MCCEER is the improvement of mutual communication among the Country Teams and coordination of key activities of KBC Group in Central and Eastern Europe and Russia.



Risk management

Principles of risk management in KBC Group

Risk management makes it possible for senior management to effectively deal with the uncertainty and the risks and opportunities linked to it, enhancing capacity to build value. Therefore at both KBC Group and K&H Group, risk management is based on the following fundamental principles:

- Value, risk and capital management are inextricably linked to one another and form an inseparable triplet. Managing one of them will always affect the other. KBC entities must have adequate capital to be able to deal with any unforeseen consequences of adverse developments.
- Risk management should be approached from a comprehensive, enterprise-wide angle, taking into account all the risks a company is exposed to and all the activities it engages in. As such, this entails that policies and methodologies are intended to be coherent and consistent throughout the KBC Group.
- Every material subsidiary is required to adhere to the same risk governance model as the parent company (KBC) which is, concerning risk management, based on the following underlying principle: primary responsibility for value and risk management lies within line management, while a separate organizational unit – operating independently of line management – performs an advisory, supporting and supervisory role.
- The risk management framework needs to be drawn up in line with advanced sector standards. KBC primary focus lies on implementing 'industry' standards, as soon as they become best practice. As such, KBC endeavours to remain at the forefront of risk management.

For KBC Group, this entails a gradual transition towards an integrated, holistic and group-wide value and risk management approach, which is both proactive (acting up-front) and prospective (looking forward). In addition, the scale shifts from the transaction level to a portfolio level. Generally speaking, the ultimate goal is to create a sound risk culture within KBC Group and thus in K&H Group as well.

Role of 'line management'

According to the risk governance model applied throughout the KBC Group, line management has primary responsibility for value and risk management which includes the following tasks:

- is accountable for risk management and incurred risks within its area of responsibility to superiors in the management structure and to senior management in the legal entity
- ensures that the risk management framework that relates to their business is embedded in policies and procedures and communicated to the staff
- takes measures to manage the risks that are not (yet) addressed in the risk management framework; additionally, report the shortcomings compliant the bottom-up communication line applicable to their business
- delivers risk data in the required format and within specified deadlines to the local Value and Risk Management department and ensure integrity by performing the specified controls

Role of 'value and risk management'

Value and risk management (VRM) is a separate department which is assigned to tackle with value, risk and capital management issues independently of business lines. VRM performs an advisory, supporting and supervisory role with respect to risk management according to the KBC Group standards.

Risk Report – FY2012 Document version: v1.0 (2013.05.13) Page 22/79



Although an efficient cooperation between line management and value and risk management is indispensable, value and risk management operates independently from the line. The risk management department will assist the line in taking calculated risks, thus assuming an advisory, supporting and monitoring role.

The department reports to the CRO and assists the CRO in performing his function; namely value, risk and capital management. Therefore this organizational unit ensures the *'risk control'* functions within the different KBC Group entities.

The main goals of VRM can be summarized in the following mission statement:

"Independently of the line and in keeping with advanced industry standards to maintain a group-wide framework for value, risk and capital management, monitor the implementation of this framework, and provide assistance to the line on the use of value and risk management instruments and techniques."

The risk governance in K&H is organized according to these KBC Group principles.

Value and Risk Management Division (VRM)

In K&H, Value and Risk Management Division (VRM) is assigned with the tasks and responsibilities of value and risk management in accordance with the KBC Group standards as defined above.

Tasks of VRM

In more details, the main activities of Value and Risk Management Division are as follows:

- 1. Setting up and maintaining the framework for value, risk and capital management, account taken of, among other things, the KBC standards as well as the requirements of Basel II, IFRS and other developments. For the aforementioned purposes, VRM watches and assesses material developments or events in the internal or external environment, elaborates and acquires methods as the local owner of the methodological frameworks. Being the primary advocate of value, risk and capital management, the VRM must ensure that the organization acts in line with these relevant principles.
- Reporting to the CRO on the performance of value, risk and capital management. The measurement and reporting tasks of the VRM relate to the consolidated risk positions. In other cases, these tasks must be left to the line management however VRM supports line management fulfilling its duties with respect to risk identification, measurement, evaluation, and reporting.
- 3. Supervising the performance of value, risk and capital management within K&H. This means that VRM assesses and reports the implementation and completion status of the different risk management frameworks and the applied risk response within K&H. VRM also performs regular risk evaluations. In this sense, the Directorate monitors the adequacy of risk management and ensures overall consistency of the risk management framework. Consequently, there is some overlap between the activities of the VRM and the audit function.
- 4. Participating and supporting various projects and developments related to value, risk and capital management issues within K&H.
- 5. Developing risk models at the portfolio level on the one hand, and validating transaction and portfolio risk models on the other hand.
- 6. Fulfilling advisory roles during the decision making process of the various senior management bodies by means of preparing risk advices.

Risk Report – FY2012 Document version: v1.0 (2013.05.13) Page 23/79



- 7. Coordinating the drawing-up of proposals regarding risk limits submitted to the EXCO for decision. As a matter of fact, line management submits its limit proposals to VRM which later aggregates the proposals and adds an advice on behalf of the Local Risk Committees.
- 8. Ensures implementation of the decisions made by the Local or Group Risk Committees after ratification and takes care of the distribution / communication of the decisions to the parties concerned.
- 9. Coordinating the operations of the Local Risk Committees and Councils and performing the secretary function of these committees.
- 10. Performing close cooperation between all Value- and Risk Management units within KBC, especially with KBC Group Value and Risk Management (GVRM).
- 11. Setting up and maintaining a good professional network that includes regulatory bodies and other financial institutions, as well as becoming a member of specific organizations and attending conferences and seminars.

Structure of VRM

Although there is an undeniable link between value, risk and capital, a distinction is made in the activities of the directorate between risk management on the one hand, and value and capital management on the other. This is due to differences in the degree to which the two areas have been developed in the banking business in general. A start has recently made regarding the value and capital management, whereas risk management has already achieved a well matured status and already implemented in every financial institutions.

These evolutionary differences are observable in K&H as well. Risk Management Directorate is currently organized according to reflect the structure of the different risk committees; consequently it is structured mainly along risk-type lines. Value and capital management is currently performed by joint operations of the different departments within VRM, mainly by Market Risk Department.

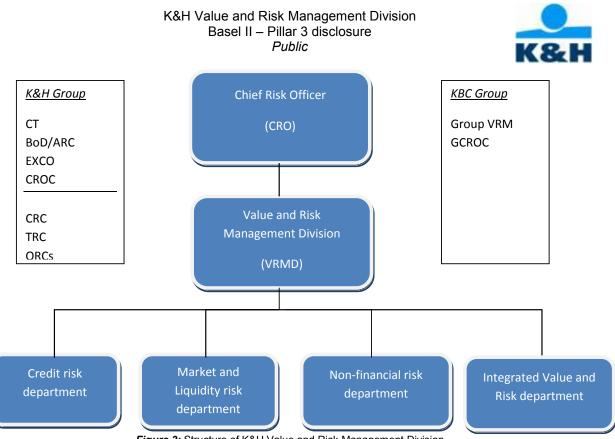


Figure 3: Structure of K&H Value and Risk Management Division

Credit Risk Department

General description

Objective of the department is to measure, monitor, analyse and report all credit risks of the Bank and its subsidiaries at portfolio level (partner, debtor, issuer and country risk) additionally it validates the credit risk models. Further, it is to arrange for the IT background necessary for the analyses and provide data and produce reports for the proprietors, the management and authorities as well as perform tasks with regard to the analyses and decision preparations.

Responsibilities

The Credit Risk Department is to perform the tasks described above in an accurate manner, in good quality and by the given deadline and obtain the approval thereof. Also, Credit Risk Department is in charge of providing the personnel, professional and technical conditions necessary to achieve the above.

The Head of the department is responsible for the reports, data provisions and proposals.

Competence

The department and its staff do not have a decision-making competence; they are only entitled to prepare decisions and supplement proposals with risk advices. In order to perform the duties described above, Credit Risk Department is authorized to obtain any related information or get an insight into any relevant document.

Risk Report – FY2012 Document version: v1.0 (2013.05.13) Page 25/79



Market and Liquidity Risk Department

General description

The department is responsible for developing and implementing trading and non-trading market risk management methodologies, guidelines and systems, and managing such risks.

Responsibilities

The Market and Liquidity Risk Department is responsible for developing market risk management procedures and for documentation related to the appropriate institutional framework. Market and Liquidity Risk provides assistance in ensuring the adequacy from the point of view of market risk of every new procedure and existing procedure in need of changing, and in the definition of special products.

The Market and Liquidity Risk Department monitors local and international market developments, as well as products and banking practices that may affect the Bank's FX risks or total market risk level. The Market and Liquidity Risk Department is responsible for monitoring both internal and external limits - whenever possible on-line -, in accordance with the procedures stipulated by management.

Competence

The department and its staff do not have a decision-making competence; they are only entitled to prepare decisions and supplement proposals with risk advices. The Market and Liquidity Risk Department may attach a written recommendation with every proposal concerning market and liquidity risks. In order to perform the duties described above, Market and Liquidity Risk Department is authorized to obtain any related information or get an insight into any relevant document, that the department is entitled to review all internal regulations governing the activities of the Bank from the aspect of market risk.

Reporting

The Market and Liquidity Risk Department provides management with easy-to-understand, comprehensive reports with the appropriate frequency to compare risk positions with the relevant limits. Management uses this report to define its risk strategy (acceptable risk levels, diversification of risk categories, setting priorities).

Non-financial Risk Department

General description

The Non-Financial Risk Department has to ensure that the Bank takes the adequately efficient measures to mitigate, measure and neutralize operational risks (the risk of direct or indirect losses arising from internal procedures, systems or human factors operating other than intended, or due to the possible adverse effect of external events), and/or operates appropriate systems to that end. In order to achieve this objective, it examines and facilitates the availability of adequate guarantees across the Bank as a whole, to avoid intolerable material and prestige losses due to such risks.

Risk Report – FY2012 Document version: v1.0 (2013.05.13) Page 26/79



<u>Responsibilities</u>

The Non-financial Risk Department is responsible for adapting the methods and requirements of KBC to K&H's specific environment regarding operational, business and reputation risks, and for meeting KBC's information requirement.

Competence

To fulfil its task, the department has the right to ask permanent or ad-hoc information from other departments of the Bank, to get an insight into any relevant electronic database or document and formulating proposal in order to mitigate risks. The Non-Financial Risk Department is also responsible for high-risk complaints handling and for meeting the related legal requirements.

Integrated Value and Risk Department

General description

The department will support overall limit setting (transversal) and Capital Allocation process locally. Also will support Local CRO in advising business, including on e.g. Economic Capital and drivers of change in the business. It will monitor and report on risk and capital profile against limits at local level, report and manage transversal risk metrics (incl. Economic Capital), provide input to define mitigating actions for limit overruns, risk report production and submission. The department has been operating since April 2011

Responsibilities

The day-to-day data delivery, process and system management functions in connection with capital management tasks (ICAAP, Ecap) will remain the responsibilities of risk-type departments, with assignment of coordination and quality assurance roles to the Integrated VRM Department as process owner (competence centre) of capital management.

<u>Competence</u>

To fulfil its task, the Integrated Value and Risk Management Department has the right to ask permanent or ad-hoc information from other departments of the Bank, to get insight into any relevant document or electronic database and formulating proposal. The department and its staff do not have a decision-making competence.



Risk management process

Risk management makes it possible for senior management to effectively deal with the uncertainty inherent in any business activity and the risks and opportunities linked to it, enhancing capacity to build value. Therefore, KBC continuously strives for a well-founded risk management process; that is embedded throughout the whole group.

Process steps

The risk management process is indicated in the chart below:



Figure 4: Risk management process

The risk management process itself is a methodological process that can be broken down in a number of sub-processes that are carried out in sequence and that form, in essence, a continuous loop. The purpose of the risk management process is to provide a systematic, effective and efficient way for managing risk at every level of the organisation. Management needs to select techniques for each process step.

The risk management process consists of the following process steps as indicated in the chart above:

- 1. *Risk detection and identification*: This can be translated as 'to discover and define material risks', namely those risks that could have a positive or negative impact on achieving the institution's objectives. Part of the risk identification process is deciding on the tools to identify risks (e.g. risk classifications, impact categories, etc.).
- 2. Risk measurement and assessment: Measuring risk can best be defined as the qualitative or quantitative assessment of exposure to risk. The method for risk measurement depends on whether the risk is more-or-less measurable or not. Part of the risk measurement/assessment process is deciding on the tools to assess risks, i.e. finding the adequate risks measurement (i.e. quantitative or qualitative), criteria of measurement (e.g. likelihood or impact), scales to be defined, etc.
- 3. *Monitoring and limit-setting*: In order to monitor risks and to provide reasonable assurance that the organization will achieve its objectives, risk limits should be defined. Limit is a way of authorizing specific forms of risk taking. A limit indicates how much risk the Group considers being 'an acceptable maximum' for a portfolio or a segment of a portfolio. Risk limits reflect the

Risk Report – FY2012 Document version: v1.0 (2013.05.13) Page 28/79



general risk appetite, set by the Board of Directors. This general risk appetite cascades down in specific risk limits or tolerances that reflect the degree of acceptable variation to the achievement of objectives. Risk limits are agreed upon by the Board of Directors.

- 4. *Evaluation, analysis and advice*: Risk evaluation is the appreciation of the risk exposure. This is usually done by comparing the risk exposure with the risk limits. Risk exposures are compared to the limit and analyzed to inform and facilitate decisions regarding the risk response.
- 5. *Reporting*: Risk measurement and evaluation results should be presented to the decisionmakers (mainly local risk committees) in a structured report in order to be able to follow-up the evolution of risk exposures and risk controls, the compliance with risk limits; and to make remedial actions in time if necessary.
- 6. *Response*: The purpose of responding to risks is to constrain threats and take advantage of opportunities. Management needs to come up with a risk response and define, implement and execute the activities that help to achieve a residual risk level aligned with the entity's risk tolerance. Control instruments are instruments that are put in place to carry out these responses and thereby help an organization to achieve its business objectives. The response can be risk reduction, risk acceptance, risk transfer or risk avoidance.

In order to guarantee consistency in the treatment of all risks KBC Group is exposed to, a number of risk-overarching documents have been worked out, serving as guidelines for some of these steps. Risk management in K&H is continuously developed and improved in line with these frameworks and it is also governed by and according to the relevant group-wide guidelines.

In the following chapters besides the remuneration policy, the current practices and processes in K&H as a member of KBC Group are described regarding the management and governance of different risk types explicitly mentioned in the Pillar 1 of Basel II. These are credit risk, market risk and operational risk. The disclosure is also complemented with the description of ALM and liquidity risk management and governance.



Chapter IV – Remuneration policy

Remuneration policy

On its website (<u>www.kh.hu</u>), K&H has made available its remuneration policy, which is applicable not only persons subject to Section 69/B.(2) of the Hpt., but to all organisational units as well as employees of the Bank and to all employees of the following subsidiaries: K&H Service Centre, K&H Investment Fund Management and K&H Faktor Zrt.

Detailed information concerning the decision-making process on the remuneration policy is available in Section 4.2 of the Regulation referred to. Key features of the remuneration system (including information on requirements related to performance evaluation and to defining related risks, as well as information on deferral policy and remuneration entitlements), information on the relationship between performance and performance-based remuneration, performance-related features on which entitlement to phantom stocks, flexible part of remuneration and options are based are explained in Section 2.1 through Section 3.4. Characteristics and conditions of performance-based remuneration and any other non-cash benefits are described in Section 1.

The following tables provide quantitative information on remuneration in 2012.

Gross wage and bonus payments, with cafeteria benefits in 2012 broken down by division		
Division	Gross wages, cafeteria, bonus (HUF mln)	
Retail Banking Division	1 843	
Retail Banking Division - network	10 057	
Corporate Institutional Banking Division	937	
Corporate Institutional Banking Division - network	1 445	
Treasury	572	
Chief Executive Officer	1 005	
HR and Credit Management Division	1 961	
Value and Risk Management Division	244	
Finance Division	503	
Banking & Investment Division	1 776	
Other	622	
Total	20 964	

Table 5: Gross remuneration broken down by division (K&H Bank)



Remuneration of persons in management position in 2012		
Number of persons receiving remuneration	8	
Fixed remuneration (HUF mln)	435,5	
Performance based remuneration (HUF mln)	188,1	
Of which cash (HUF mln)	94,0	
Of which phantom stock (HUF mln)	94,0	
Payments related to new employment contracts (0 item, HUF mln)	0,0	

Table 6: Remuneration of persons in management position (K&H Bank)

Deferred remuneration of persons in management position in 2012 (HUF mln)		
Deferred, already entitled (phantom stock):	63,9	
Deferred, not yet entitled:	97,6	
Deferred remuneration granted in 2012 paid out and		
performance-adjusted:	68,9	

 Table 7: Deferred remuneration of persons in management position (K&H Bank)



Chapter V – Credit risk

Credit risk management

Credit risk management refers to the structural and repetitive tasks with regard to the identification, measurement and reporting of credit risks. Credit risk is managed by means of rules and procedures approved by the Executive Committee that govern the acceptance process for new loan and limit applications, the process of monitoring and supervising credit risks, and portfolio management.

Definition

'Credit risk' is the risk of losses because a counterpart fails to meet all or part of the payment obligations towards the financial institution that is the risk of non-payment or non-performance of the counterpart. The term "counterpart" is used as generic (aggregate) term for borrower, guarantor, (re-)-insurer, counterparty, issuer etc.

Credit risk can be caused by the counterpart's lack of ability or willingness to pay or perform, or by events or measures taken by external parties preventing them to do so. Therefore credit risk includes country, dilution, settlement, and counterparty risks as well.

Credit risk arises primarily from lending activities, contingent liabilities, the provision of guarantees including letters of credit and commitments to lend, investments in bonds and notes, financial markets transactions and other associated activities.

Framework for credit risk management governance in KBC

Credit risk management decisions are taken by the capital and risk oversight committees (CROC), organized at the group and/or local level (to be endorsed by the Executive Committee (EXCO) at group or local level).

The ultimate responsibility of managing credit risk is lies in line management which is assisted by several activity-specific committees. A separate credit risk department is established which performs an advisory, supporting and supervisory role with respect to credit risk management.

Material entities in KBC Group must put in place a risk governance structure that includes a risk committee and a credit risk management department that is independent of the business. K&H complies with these requirements.

Credit risk governance

Responsible organizational units in K&H

Credit risk is managed at two levels: the transactional and the portfolio level. Managing credit risk at the transactional level means that there are sound procedures, processes and applications in place to evaluate and monitor the risks before and after individual credit exposures are accepted. Managing the risk on the portfolio level entails risk measurement and evaluation, monitoring and reporting on (parts of) the consolidated credit portfolio.

Risk Report – FY2012 Document version: v1.0 (2013.05.13) Page 32/79



Within the Value and Risk Management Division, Credit Risk Department is responsible for analyzing issues associated with credit policy and portfolio management, for credit risk reporting (as a basis for external and management reporting) and for the validation of credit risk models.

Other entities involved in credit risk management at transactional level differ according to the segment the client belongs to. The duties and the objectives of these different organizational units (i.e. credit management departments; see later for more details) are the following:

- contribute to the profitability of the given segment
- > contribute to the strengthening of the position of K&H in the credit market
- responsible for statistical-based modelling of risks at transactional level inherent in the lending products and in credit management processes

In order to achieve these major objectives, these organizational units – in close cooperation with the relevant business areas – develop and operate:

- the credit strategy and the lending processes within the segment
- > provides practical support to branches via trainings and credit policies
- > assumes, controls and monitors transactional credit risks
- works to restore/recover the non-performing loan portfolio

Consumer Credit Management Directorate

The units of the department participate in drawing up and regularly updating the Bank's retail risk taking policies, retail and private banking policies, policies on collections, new product regulations and modifications prepared by the business area.

They are to participate in the work of the Bank's different committees dealing with the risk inherent in private persons' deals. The membership includes:

- Retail Credit Committee (RCC)
- Retail Portfolio Committees (RPCs)
- Retail Committee (RC)
- Credit Risk Council (CRC)

Retail Underwriting Department

It is in charge of rating and checking transactions or private person clients applying for a risky product (loans, credit cards, etc.) prior to approval, and of approving loan applications.

Retail Credit Collection Department

The Department is responsible for:

- Managing defaulting consumer (private persons') deals and debtors, and recovering overdue loans
- > Contacting debtors on telephone, in person, through work-out companies or legal means

Retail MIS and Modelling Department

The task of the organizational unit includes:

Statistics-based modelling and monitoring of risks inherent in consumer credit products Preparing regular and ad-hoc analyses and reports on the retail portfolio quality and lending processes

Consumer Credit Architecture Department

Duties:

Prepare and provide credit products and processes in line with domain strategy and system capabilities, supporting business by managing credit process Develop lending policies, regulations & procedures (documentations, decision making mechanisms, etc)

> Risk Report – FY2012 Document version: v1.0 (2013.05.13) Page 33/79



> Preparing and updating the regulations related to the retail credit products

Corporate and SME Credit Management Directorate

The units of the directorate participate in drawing up and regularly updating the Bank's non-retail risk taking policies, corporate and institutional banking policies, new product regulations and modifications prepared by the corporate business area.

They are to participate in the work of the Bank's different committees dealing with the risk inherent in non-retail deals. The membership includes:

- National Credit Committee (NCC)
- National Credit Sub-Committee (NCSC)
- Corporate Institutional Committee (CIC)
- Credit Risk Council (CRC)

SME Advice & Underwriting Department

It is responsible for the credit advice & underwriting activities related to SME clients, and also for the monitoring activities. It is to manage and analyse credit proposals and draw up recommendations. It is to check the form and content of the Bank's credit portfolio and undertake or initiate actions if & when deemed required.

The Department is to participate actively in the elaboration of an SME credit policy in line with the Bank's strategy and in the preparation of credit policies for each industry. <u>Corporate Advice & Underwriting Department</u>

The Corporate Advice & Underwriting Department is further broken down to the following organizational units:

- Corporate Advice & Underwriting Unit
- Bank and Country Risk Unit

The Corporate Advice & Underwriting Unit is responsible for the corporate credit origination and monitoring processes: advising, decision making and credit monitoring activity.

The unit provides expert support into the credit related process and system development in order to ensure the compliance with the Basel II requirements.

Credit schools are also owned and organised by CAU.

The Bank and Country Risk Unit is responsible for the financial institutions and country risk decisions in the frame the group level risk management and the follow up bank limit utilisation.

Corporate and SME Credit Administration Department

The department is responsible for:

- Recording total commitments and approved limits.
- > Checking standard/non-standard contracts associated with commitments.
- Supporting, supervising and checking corporate/small corporate relationship management from a credit risk management aspect.
- > Managing, sorting and storing the original copies of all commitment contracts.

Corporate and SME Credit Architecture Department

The department develops lending policies, regulations & procedures (documentations, decision

Risk Report – FY2012 Document version: v1.0 (2013.05.13) Page 34/79



making mechanisms), initiates lending process improving activities and ensures the implementation of changes in systems and processes needed for a new product It is also the responsibility of the team to manage and regularly review the credit products.

Corporate and SME MIS & Modelling Unit

Duties of the Corporate and SME MIS & Modelling Unit includes

- Statistics-based modelling and monitoring of risks inherent in consumer credit products Preparing regular and ad-hoc analyses and reports on the non-retail portfolio quality and lending processes etc.
- ≻
- > Guarding implementation of models, etc.

Special Credits Department

The department is responsible for managing (restructuring and recovery) of all actual and potential problematic corporate, middle cases and small corporate client credit files.

It manages the non-performing credit portfolio given thereto, and participates in the management of non-performing as well as potentially non-performing clients being under joint management with the financing business.



Credit risk measurement

With respect to credit risk, the possible loss to be measured stems from the non-payment or non-performance of the counterpart (referred collectively as '*default*'). Thus the purpose of credit risk is quantifying credit losses in case of default.

Rating systems

A key element in many approaches to credit risk measurement is having a credit rating system. Although these systems vary considerably in detail, they are generally recognized as being reasonably successful at distinguishing the relative riskiness of different borrowers and facilities at a given point in time. Several types of credit risk models, developed internally or by KBC, are used to determine Probability of Default (PD), Loss Given Default (LGD), and Exposure at Default (EAD) estimations for different obligors or facilities.

General description

Financial institutions are to perform a rating exercise including the assessment of the client's financial situation, creditworthiness, and future solvency, as well as the evaluation of the allocated collaterals in order to measure credit risks associated with the business activity.

Credit institutions justify their credit rating decisions for obligors and/or facilities based on the several aspects. Every rating of clients and commitments is subject of regular review at least once a year. During this review process it is possible to assess and identify the changes in the creditworthiness of the counterparty, including the change in collateral characteristics.

Internal ratings are available for all counterparts in the K&H portfolio.

For exposures under standardized approach, external ratings provided by the following External Credit Assessment Institutions are approved: Standard and Poor's, Fitch and Moody's. No external ratings of Export Credit Agencies are used. For Hungarian government the following ratings were used: Standard and Poor's: BB; Moody's: Ba1; Fitch: BB+.

Ratings in corporate segment

Debtor ratings based on the obligor's probability of default (PD). Default in the KBC Group is defined as a situation where full repayment at maturity is (at the least) uncertain. There are 3 categories of default, depending on whether the obligor is performing and what the chances for recovery are.

Within the KBC Group, one master scale of PD ratings is used for counterparts. External ratings provided by rating agencies (Standard & Poor's, Fitch, and Moody's) are also mapped to this master scale. There are 9 PD rating buckets for 'non-defaulted' counterparties (PD 1-9) and, as said before, 3 PD rating buckets for defaulted counterparties (PD10: possible loss - performing; PD11: possible loss – non-performing; PD12: irrecoverable).

Loss given default and exposure at default models for corporate segment have been developed. Using these models in business processes is ensured.

Ratings in consumer segment

Ratings in retail segment are assigned at pool level that is on the basis of exposures grouped together with similar characteristics.

Debtor ratings in consumer segment are achieved by means of different scorecard models like application scorecards and behavioural scorecards which are used as inputs for credit risk models on pool level. Separate models are used for the estimation of other credit risk parameters (i.e. LGD and EAD) for retail exposures.

Risk Report – FY2012 Document version: v1.0 (2013.05.13) Page 36/79



Ratings of the renegotiated loans

Renegotiation refers to a process which aims finding a proper solution between the Group and the customer to fulfil the responsibilities from a contract regardless to the contract status as current or delinquent by significantly changing the original terms and conditions, including payment amounts, amortization schedule, or its final maturity.

In the renegotiation process for non-retail customers the Group decides on a new PD for the client which is the PD 9 generally while in exceptional cases based on decision the PD can be better or even worse when it is seems that probably the client will not be able to meet the reduced obligation either. In retail processes the assigned PD is the PD 9 category.

After the end of the eased period the clients are kept still in the PD 9 category and just after 12 month performing period is the PD revised. For non-retail clients the PD is reassessed during the annual review.



Further steps of credit management

Credit risk monitoring

Corporate and SME segment

In order to mitigate expected losses in its lending operations – arising from the fact that regular monitoring of client commitments and the measures aimed at reducing the associated risks are not performed in a timely manner– the K&H has introduced strict monitoring rules.

Apart from the normal review process of client-ratings, which has to be executed for every client annually or semi-annually depending on the client's actual debtor rating (i.e. PD rating), there are three basic types of credit monitoring activities in K&H Group for non-retail exposures which are not in Special Credits Department's front-seat management, namely:

- ad-hoc monitoring procedure
- regular monitoring procedure
- > *'watch-list'* procedure

Regular monitoring tasks are performed repeatedly at regular intervals. One part of the regular monitoring activity is linked to calendar quarters while the other one, the so-called *'watch-list procedure'*, is not linked to calendar quarters.

Ad-hoc monitoring triggered by the several 'early warning signs' that are deemed the most critical in the KBC Group's practice and are to be monitored for every non-retail client. The occurrence of certain 'early warning signs' may warrant immediate action by the Bank in its relationship with any client (or client-group). It is the primary responsibility of the 'account manager' to contact the client immediately upon the occurrence of any warning sign that clearly threatens the repayment of the client's commitments (or debts).

Consumer segment

Exposures related to retail clients and the evolution of the consumer portfolio are monitored regularly in the course of the preparation the monthly segment reports. Non-performing loans are managed separately by the Retail Credit Collection Department from the very beginning of any observed default in payment obligations.

Credit risk limits

The maximum credit risk exposure and/or credit risk concentration is managed and monitored via limits, which define the maximum credit risk exposure allowed in terms of a specific measurement approach.

A transaction bearing credit risk may only be concluded when authorized by a positive credit decision, which will stipulate, amongst others the maximum acceptable credit risk exposure (limit), which may either refer to:

- Case-by-case approval of a particular transaction (with a particular party);
- > A pre-approved limit for all the transactions of a particular risk type.

Limits at individual counterparty level

An overall KBC Group limit (as decided by the KBC Group Executive Committee), however, applies for corporate exposure in terms of Loss Given Default (LGD) and Expected Loss (EL). These are "hard limits", meaning that immediate action is required if such limit is or would be exceeded.

Apart from internally determined limits at debtor/guarantor/counterparty and country level, large exposure limits are monitored and are in compliance with the existing regulations,

Risk Report – FY2012 Document version: v1.0 (2013.05.13) Page 38/79



Limits at group/sector/portfolio level

Counterpart group- and sector/portfolio based limits are aimed at defining the maximum desirable exposure concentration on counterpart groups, activity sectors, etc. These limits are not approved on a counterpart-by-counterpart basis but apply to all counterparts that fit the particular scope of the limit (e.g. particular activity sector).

Credit risk evaluation & advice

An important task of the Credit Risk Department in Value and Risk Management Division (VRMD) is to analyze and report the risk indicators and credit risks of the portfolio (risk exposures, limit usage, etc.) and also to make proposals for further steps if needed.

Apart from comparison with existing limits, such assessment may result in proposing new limits or amendment of existing limits and/or in adjustment of methodology or procedures. Alternatively such assessment may result in suggestions for risk reducing measures. The process typically entails request for amendments or introduction of new elements of credit policy, delegated authority, new or increased limits and changes to methodology. As a result, business proposals are made and submitted to the competent decision bodies.

Proposals submitted by the various business lines to the Credit Risk Council (CRC) are advised by Credit Risk Department and Credit Management. Typically, in its advice, the competent department will check whether the proposal is consistent with the existing policies, methodology, limits, overall strategy, and so on.

Credit risk reporting

There are various credit risk reports presented mainly to the Credit Risk Council or to the senior management covering the aforementioned portfolio of loans.

Management reports

Credit Risk Department prepares a quarterly report to the senior management regarding the whole consolidated credit portfolio of K&H including both retail and non-retail (i.e. corporate + SME) segment. The so-called *"Quarterly Credit Risk report"* is prepared for the Credit Risk Council, and the Country Team.

The Integrated Risk Dashboard also contains credit risk related figures. This report is presented to the Executive Committee.

The report provides an overview of the evolution of K&H's credit portfolio in terms of granted and outstanding exposures, delinquencies, provisions and loan loss ratios. The structure of the portfolio is also represented by applying breakdown by business lines, credit products or industry. The report contains information about the major risk indicators of the portfolio and the highest risk exposures towards clients too.

Segment reports

Risk Management of K&H prepares regular reports on monthly basis for the following segments separately:

- Consumer
- SME
- Corporate

These reports provide a comprehensive overview of the given segment with respect to the evolution of the portfolio in terms of exposures (e.g. granted limits, outstanding credits), credit quality (e.g.

Risk Report – FY2012 Document version: v1.0 (2013.05.13) Page 39/79



delinquency, ratings, impairments, loan loss ratios, etc.); and the assessment of the credit portfolio in breakdown by major risk indicators or sub-portfolios.

Portfolio overview

The total lending portfolio – including both on-balance and off-balance sheet items – is indicated in the table below by asset classes. In K&H Bank, there are no exposures on multilateral development banks and international organizations, or claims in the form of collective investment undertakings or covered bonds. Therefore these asset classes are not included in the tables.

	Asset classes (mln HUF)	Original exposure pre credit conversion factors	Average exposure
	Central governments and central banks	8 617	2 154
	Institutions	98 893	3 410
	Regional governments and local authorities	95 496	485
IRB	Public sector entities	484	18
IKD	Corporate	596 086	61
	Small and medium-sized enterprises	382 044	35
	Retail mortgages	551 768	5
	Retail other	35 333	0
	Central governments and central banks	903 128	150 521
	Corporate	8 224	18
Standard	Retail	49 416	2
	Past due	11 763	3
	Other	149 807	149 807
	TOTAL	2 891 060	9

Table 8: Lending portfolio of K&H	Bank per asset class

More detailed breakdown of the lending portfolio of K&H Group is provided in the appendix.

Credit risk response

Once risks have been identified, measured, monitored and reported, it is the responsibility both of line management and committees to respond, i.e. to bring risks in line with the risk appetite, either by avoiding (further) risk, reducing it (mitigation) or transferring the risk or by simply accepting the risk.

Risk avoidance can be achieved by the introduction of credit policies (e.g. forbidding credit risk resulting from lending to specific borrowers), withdrawing or reducing limits (e.g. country limit suspension upon actions of monetary authorities) or deciding to stop certain activities (e.g. when risk and return are felt unbalanced).

A transaction bearing credit risk may only be concluded when authorized by a positive credit decision or when it can be accommodated under the appropriate limit or delegated authority, as decided at the authorized decision level.

Whereas it is everybody's responsibility to reduce credit risk as much as possible, risk committees are expected to respond to excessive credit risk being reported or expected to emerge by taking appropriate risk reducing actions. CROC, CRC and line management have the essential responsibility to respond to the outcomes of risk measurement, monitoring and reporting.

Loan loss allowances

Banks must establish allowances for losses because there is credit risk in their loan portfolios. The allowance, which is a valuation reserve, exists to cover the losses that occur in the loan portfolio of

Risk Report – FY2012 Document version: v1.0 (2013.05.13) Page 40/79



every bank. As such, adequate management of the allowances is an integral part of a bank's credit risk management process.

According to the current Hungarian legislation⁵, for impaired assets specific risk provisions has to be determined based on the facility-ratings defined according to the national regulations; while general risk provisions can be determined optionally for future expected losses which can be included in the Tier 1 capital up to 1.25% of the balance-sheet total of the financial institution.

Corporate segment

The Bank uses a *'normal rating process'* for all receivables related to corporate clients that is all of the aspects, as stipulated in the law, are taken into account during the valuation. No *'group valuation procedure'* is applied in the corporate segment thus all items are rated using the *'individual valuation procedure'* manually in all cases.

The valuation is done on quarterly basis unless new, negative information revealed concerning the client's financial status or regarding the allocated collaterals which triggers out-of-session revision of the rating classifications of the client and all of its exposures. The impairment loss and provisions are defined on the basis of the 'gross risk'.

Proposals should be prepared with detailed reasoning concerning each of the rating classifications or when setting the required level of impairment loss and provisions related to exposures of corporate clients. The proposals should be submitted to the competent forum authorized with decision rights.

SME segment

In case of SME clients, the rating classification is based on *'group valuation procedure'* by default, taken into account the relatively high number of exposures in this segment. As the legislation permits it, *'simplified rating process'* is applied for this purpose. The classifications are revised on a monthly basis automatically and the results are reported to the senior management.

The rating process takes into consideration the past due status and the collaterals as well. A ratio derived from the *'net risk'* serves as the final basis for classifying the exposures for SME clients and also used for setting the required level of impairment loss and provisions to these exposures. As a consequence, the impairment loss and provisions are defined on the basis of the *'net risk'*.

In case of exposures related to clients managed by the Special Credits Department, the rating classification and the determination of the required level of impairment loss and provision is based on the same *'individual valuation procedure'* as it is applied for corporate clients.

Consumer segment

The Bank uses 'simplified rating process' for all its retail receivables. By default, the Bank assigns retail items into 'valuation groups' in accordance with the rules of 'group valuation procedure' prescribed in the Hungarian law. The Bank sets up the 'valuation groups' in such a way that transactions with similar risk profile are included in the same group.

Each cell of a cross-table, based on risk pools, corresponds to a 'valuation group' for which specific provisioning percentages (so-called *'impairment factors'*) are defined. This process was supported by statistical modelling based on actual historical loss data and in line with the risk parameters used for capital calculations.

⁵ Appendix VII of the Gov. Decree No. 250/2000 (XII. 24.) "on the specifics regarding the annual reporting and bookkeeping requirements for credit institutions and financial enterprises"



In case of *'group valuation procedure'*, items are assigned automatically to *'valuation groups'* and the impairment loss and provisions is determined automatically during the preparation of the regular portfolio reports by the Consumer MIS and Modelling Unit; that is without the need for a separate proposal or decision of a competent authority.

Besides the default process of *'group valuation procedure'*, in certain special cases, the Bank uses *'individual valuation procedure'* applying the *'simplified rating process'* when the Bank decides on the rating of each transaction on a case-by-case basis, also determining the required level of impairment loss and provisions. Thus *'individual valuation procedure'* is used as a secondary alternative and occasional scenario for rating classification.

The rating of claims under the *"individual valuation procedure"* are reviewed once a quarter, on the basis of the previously determined *"asset rating categories"* and the required impairment loss and provisions. Accordingly, the impairment on these items may change prior to a new review only as a result of changes to the total exposure of the given item.

These reviews are carried out and documented by the entities preparing the individual proposals. Special proposals for the original decision-makers need to be prepared only if the *"asset rating category"* or the underlying *"impairment factors"* changed in the meantime.

Individual rating and provisioning in all cases are submitted to and approved by the Retail Credit Committee (RCC) based on proposal made by the corresponding entity. In certain predefined cases, the Retail Credit Committee (RCC) may delegate its decision rights to organizational units authorized to prepare such proposals (e.g. Consumer Collections Unit).

Disclosures

The changes in value adjustments and provisions during the year on the portfolio which has deteriorated compared to 2011 year-end are summarized in the table below.

Value adjustments and provisions (mln HUF)	Opening balance (31/12/2011)	Newly raised (+)	Write-back or utilization (–)	Other changes (+/–)	Change due to the merger of K&H Pannonlízing (+/-)	Closing balance (31/12/20 11)
For on-balance items	11 127	16 867	-1	-633	909	28 270
For off-balance items	286	19	0	-1	0	303
Total	11 412	16 886	-1	-634	0	28 573

Table 9: Changes in value adjustments and provisions during the year

The following tables provide an overview regarding the lending portfolio of K&H Group affected by loan loss allowances.

Code	Asset classes (min HUF)	Original exposure pre credit conversion factors	Value adjustments and provisions
SOV	Sovereign	1 201	793
CORP	Corporate	57 493	21 403
INST	Institutions	11 265	275
RETAIL_MORTGAGE	Retail mortgages	415 528	42 425
RETAIL_OTHER	Retail other	92 230	25 982
RGLA	Regional governments and local	5 652	775
SME	Small and medium-sized enterprises	38 607	24 162

Risk Report – FY2012 Document version: v1.0 (2013.05.13) Page 42/79



OTHER	Other	3 920	3 920
TOTAL	TOTAL	625 896	119 734

Table 10: Lending portfolio of K&H Bank affected by loan loss allowances per asset class

Code	Continent (mln HUF)	Original exposure pre credit conversion factors	Value adjustments and provisions
AFR	Africa	0	0
ASIA	Asia	0	0
CCE	Central Eastern Europe	614 631	119 459
LAM	Latin America	0	0
MEA	Middle East	0	0
NAM	North America	0	0
AUO	Australia and Oceania	0	0
WEU	Western Europe	11 265	275
тот	TOTAL	625 896	119 734

Table 11: Lending portfolio of K&H Bank affected by loan loss allowances per continent

Code	Country (mln HUF)	Original exposure pre credit conversion factors	Value adjustments and provisions
BE	Belgium	8 571	137
DE	Germany	2 694	138
HU	Hungary	602 696	118 354
RO	Romania	11 935	1 105
TOT	TOTAL	625 896	119 734

Table 12: Lending portfolio of K&H Bank affected by loan loss allowances per country

Sector (min HUF)	Original exposure pre credit conversion factors	Value adjustments and provisions
Agriculture, Farming & Fishing	4 848	3 588
Authorities	6 063	778
Automotive	1 226	423
Aviation	5 987	160
Building & Construction	9 929	6 605
Chemicals	350	166
Commercial Real Estate	30 410	7 683
Consumer Products	41	18
Distribution	8 146	6 176
Electricity	6 044	5 734
Electrotechnics	208	181
Finance & Insurance	11 497	507
Food Producers	1 451	956
Horeca	4 233	1 557
IT	9	8
Machinery & Heavy Equipment	303	164
Media	141	112
Metals	2 783	2 544
Services	2 861	2 345
Shipping	12 690	3 702
Telecom	282	270
Textile & Apparel	86	60

Risk Report – FY2012 Document version: v1.0 (2013.05.13) Page 43/79



Timber & Wooden Furniture	204	96
Traders	72	29
Water	1 256	447
Other (UNIDENTIFIED)	514 777	75 426
Total	625 896	119 734

Table 13: Lending portfolio of K&H Bank affected by loan loss allowances per sector

Further breakdown of these figures by asset classes can be found in the appendix.

Credit risk capital charge

Approaches

Up till 2010, K&H Bank had used the standard approach for calculating the credit risk capital requirement. As of January 1, 2011 the Bank has been using the internal ratings based (IRB) approach to define the capital requirement (except for sovereign and leasing exposures and other items). In the retail segment, the capital requirement is based on PD, LGD and CCF risk parameters internally estimated by the Bank (advanced IRB approach), while in the non-retail segments, the capital requirement is defined on the basis of regulatory LGD and CCF parameters calculated by applying the Foundation IRB approach.

Calculation of capital charge

The calculation of the capital requirement for credit risk exposures was done in accordance with the relevant Government Decree. The total capital charge for credit risk is summarized in the table below. The capital requirement for the lending portfolio of K&H Group is indicated in the other table broken down by asset classes. More details on the capital charge for counterparty credit risk are included in the next chapter.

(mln HUF)	Original exposure pre credit conversion factors	Risk weighted exposure amount	Capital requirements
On-balance (1)	2 467 868	1 058 828	84 706
Off-balance (2)	423 192	124 950	9 996
Lending (1+2)	2 891 060	1 183 778	94 702
Derivatives (3)	82 887	22 462	1 797
TOTAL	2 973 947	1 206 240	96 499

 Table 14: Capital requirements for credit risk of K&H Bank



	Asset classes (mln HUF)	Original exposure pre credit conversion factors	Risk weighted exposure amount	Capital requirements
	Central governments and central banks	8 617	9 752	780
	Institutions	98 893	26 505	2 120
	Regional governments and local authorities	95 496	77 221	6 178
IRB	Public sector entities	484	354	28
	Corporate	596 086	349 306	27 945
	Small and medium-sized enterprises	382 044	248 016	19 841
	Retail mortgages	551 768	334 771	26 782
	Retail other	35 333	23 108	1 849
	Central governments and central banks	984 203	0	0
	Corporate	5 079	8 071	646
Standard	Retail	49 328	36 315	2 905
	Past due	8 842	2 037	163
	Other	162 544	68 320	5 466
	TOTAL	2 978 717	1 183 778	94 702

Table 15: Capital requirements of the lending portfolio of K&H Bank per asset class

Counterparty credit risk

K&H defines counterparty credit risk as the credit risk resulting from over-the-counter transactions (i.e. where there is no formal exchange) such as foreign exchange or interest rate swaps, Credit Default Swaps (CDS), and caps/floors.

The pre-settlement counterparty credit risk is the sum of the (positive) current replacement value (marked-to-market) of a transaction and the applicable add-on (= current exposure method).

Counterparty limits are set for each individual counterparty taking into account the general rules and procedures set out in a document applicable in K&H Group. The risk is monitored by a daily monitoring report that is available to all the Bank's employees on the Bank's intranet. Dealers are obliged to make a pre-deal check before the conclusion of each transaction using 'heavy' add-ons which are higher than the regulatory add-ons.

Close-out netting and collateral techniques are used in the internal limit utilization monitoring process to manage counterparty risk. The netting benefits and mitigation through collateral for OTC-derivative transactions are however not yet used in the capital calculation procedure due to system constraints; hence they are not included in the table below.

Transaction type	Mark-to- market	Add-on	Counterparty exposure	Notional value of contracts	Capital requirement
Total credit derivatives	-	-	-	-	-
CDS bought -Trading	-	-	-	-	-
CDS sold - Trading	-	-	-	-	-
Other	-	-	-	-	-
Total interest related transactions	41 980	7 986	49 966	950 028	1 211
Interest rate swaps	37 679	5 221	42 901	688 132	748

Risk Report – FY2012 Document version: v1.0 (2013.05.13) Page 45/79



Caps/Floors	4 136	2 764	6 901	203 983	459
Other	164	0	164	57 913	4
Total currency related transactions	2 384	30 537	32 922	217 639	586
FX-forward	686	1 589	2 275	31 380	114
FX-swap	1 252	2 538	3 790	156 615	140
CIRS	435	26 373	26 809	29 282	331
Other	11	38	49	362	1
Total equity related transactions	-	-	-	-	-
Equity swaps	-	-	-	-	-
Equity options	-	-	-	-	-
Total commodity transactions	-	-	-	-	-
TOTAL gross counterparty risk	44 364	38 523	82 887	1 167 667	1 797
- Netting benefit	-	-	-	-	-
- Collateral benefit	-	-	_	-	-
TOTAL net counterparty risk	44 364	38 523	82 887	1 167 667	1 797

Table 16: Capital requirements for counterparty credit risk of K&H Bank

Below, a breakdown of the net counterparty risk of K&H Group is provided by geographic regions (i.e. where the counterparty is located), per economic sector and per residual maturity.

Net derivative exposure (mIn HUF)	Original exposure pre credit conversion factors
<1 year	15 363
1 <= to <5 years	50 625
5 <= to <10 years	16 899
10 <= years	0
UFN	0
TOTAL	82 887

Table 17: Counterparty credit risk of K&H Bank per maturity

Code	Net derivative exposure (mln HUF)	Original exposure pre credit conversion factors
AFR	Africa	0
ASIA	Asia	0
CEE	Central & Eastern Europe	10 680
LAM	Latin America	0
MEA	Middle East	0
NAM	North America	176
AUO	Australia and Oceania	0
WEU	Western Europe	72 031
TOT	TOTAL	82 887

Table 18: Counterparty credit risk of K&H Bank per continent



Net derivative exposure (mIn HUF)	Original exposure pre credit conversion factors
Agriculture, Farming & Fishing	2 154
Authorities	175
Automotive	270
Beverages	73
Building & Construction	681
Chemicals	240
Commercial Real Estate	700
Consumer Products	2
Distribution	382
Electricity	70
Electrotechnics	960
Finance & Insurance	74 606
Food Producers	514
Machinery & Heavy Equipment	7
Metals	289
Oil, Gas & Other Fuels	23
Paper & Pulp	945
Services	543
Shipping	2
Telecom	127
Textile & Apparel	18
Timber & Wooden Furniture	18
Traders	39
UNIDENTIFIED	23
Water	26
TOTAL	82 887

Table 19: Counterparty credit risk of K&H Bank per sector

Credit risk mitigation applied during the calculation of capital requirement

Credit risk mitigation entails the use of techniques to lower capital needs when calculating the minimum capital required for credit risk. Credit risk may be mitigated by a number of risk factors of which the most important are:

- netting and delivery versus payment systems
- received guarantees / collateral
- credit derivatives (bought credit protection)

K&H did not engage in on-balance-sheet-netting (i.e. the offsetting of balance-sheet products such as loans and deposits), and in relation to counterparty credit risk, close-out netting is also not applied in capital requirement calculation. With regard to collateral for counterparty risk arising from derivative transactions, collateral is not taken into account in the capital requirement calculation due to system constraints, however the Bank has clear internal policy to monitor and manage collaterals provided behind derivative transactions.

Collateralized lending portfolio

When making estimates for loss given default, the K&H Bank takes into consideration the risk mitigating effects of particular collaterals. The kinds of eligible collaterals and the conditions to recognition are defined in internal regulations as well as rules and procedures – in line with the relevant government decree and related directives of the Hungarian Financial Supervisory Authority.

In the retail segment, a Bank's LGD parameter estimated on the basis of the internal model depends on the coverage ratio of mortgage-backed exposures. In the non-retail segment, only previously provided financial collaterals and real estate collaterals meeting the eligibility and minimum

> Risk Report – FY2012 Document version: v1.0 (2013.05.13) Page 47/79



requirements set forth in legal regulations are recognised when calculating the regulatory LGD. The risk-mitigating effect of collaterals not made available previously (e.g. surety ships) are taken into account by the Bank when making PD estimates for capital requirement calculations.

Code	Asset classes (mln HUF)	Cash collateral	Guarantees	Real estate collateral	Total collateralized
CORP	Corporate	6 370	30 367	3 540	40 277
INST	Institutions	0	230	0	230
PSE	Public sector entities	31	407	0	438
RGLA	Regional governments and local authorities	803	6 961	0	7 764
SME	Small and medium- sized enterprises	18 343	24 659	6 405	49 407
RETAIL	Retail mortgages	0	0	550 310	550 310
	TOTAL	25 547	62 624	560 255	648 426

Table 20: Credit risk mitigation of K&H Bank per asset class

Guarantor	Rating
Sovereign	
HUNGARIAN EXPORT CREDIT INSURANCE PTE LTD	BB+
OFF NATIONAL DU DUCROIRE-NAT (BELGIUM)	AA
REPUBLIC OF HUNGARY	BB
Regional governments and local authorities	
IHAROSBERENY KOZSEG	BB
KORMENDI ONKORMANYZ.	BB
LAKITELEK NAGYKOZSEG ONKORMANYZATA	BB
Institutions	
AVHA	BB
BUDAPEST BANK	BB+
CIB BANK	BB
ERSTE BANK HUNGARY ZRT	BB
GARANTIQUA HITELGARANCIA ZRT	BB+
HUNGARIAN DEVELOPMENT BANK MFB ZRT	BB+
HUNGARIAN EXPORT-IMPORT BANK RT	BB
KBC BANK DEUTSCHLAND AG	A+
KBC BANK NV	A+
KBC GROEP NV	A+
MKB BANK ZRT	BB-
NATIONAL WESTMINSTER BANK PLC	A-
OTP BANK LTD	BB+
RAIFFEISEN BANK ZRT	BB
RAIFFEISENLANDESBANK OBEROESTERREICH RGMBH	A-
ROYAL BANK OF SCOTLAND NV	A-
UNICREDIT BANK HUNGARY ZRT	BBB
SMEs	
SAROSPATAKI "KOSSUTH" HOLDING ZRT.	BB

Table 21: Guarantors name and their ratings per guarantee type⁶

	Asset classes (mln HUF)	Net exposure after CRM pre credit conversion factors
	Central governments and central banks	921 156
Standard	Corporate	8 071
	Retail	48 421

⁶ According to the government decree 196/2007 Section 108 (1)

Risk Report – FY2012 Document version: v1.0 (2013.05.13) Page 48/79



	Past due	1 844
	Other	145 887
	TOTAL	1 125 378
-	Table 22: Not expedure after gradit risk mitigation of K&H Bank por	accept class (standard mothod)

Table 22: Net exposure after credit risk mitigation of K&H Bank per asset class (standard method)

Internal rating models

Structure of the internal rating models

The Bank's internal rating models are back-tested and reviewed once a year. New models are developed, back-tested and approved in accordance with KBC Group directives and methodologies. Most models have been developed by statistical modelling based on the Bank's internal data, whereas in the case of some segments having less observations (e.g. Country Risk PD model, Project Finance PD model) the KBC Group models have been implemented.

Probability of Default (PD) models

In the retail segment, PD is calculated for products, while in the non-retail segments it is calculated for clients. The bank uses the following internal rating models for various exposure categories.

Exposure category	Rating model
central government, central bank exposures	Country risk rating model
credit institution, investment firm exposures	Banks PD model
corporate exposures	Corporate PD model Large SME PD model Micro SME PD model Municipalities PD model Commercial Property Project PD model Project Finance PD model MBO/LBO PD model Other
retail exposures	Behaviour PD model and PD pooling model

Table 23: Rating models

Retail facilities are rated on the basis of behaviour scorecards. The behaviour scores for particular facilities are calculated automatically in the Bank's data warehouse, and exposures are included in risk pools accordingly. In the non-retail segments, clients are rated in the course of the credit decision process or that of the annual review. The Bank has a sophisticated and automated process to identify non-performing facilities, which ensures that these exposures are put into the appropriate rating category. In the case of non-retail exposures, the Bank measures the probability of default of clients by using a standardised rating scale.



PD rating	Probability of default within 1 year				
1	0.00% - 0.10%				
2	0.11% - 0.20%				
3	0.21% - 0.40%				
4	0.41% - 0.80%				
5	0.81% - 1.60%				
6	1.61% - 3.20%				
7	3.21% - 6.40%				
8	6.41% - 12.80%				
9	12.81% - 100%				
10					
11	Client in default				
12					
Table 24: KBC master-	scale for non-retail client rating				

Loss given default (LGD) and Exposure at default (EAD) models

In the retail segment, the loss given default was calculated for product types, depending on coverage ratios. When calculating the Exposure at Default, not only the internal credit conversion factor (CCF) is taken into account, but special adjustment is used for FX credit facilities to estimate a potential increase of exposure due to exchange rate volatility.

					Asset	classes				
PD master scale	gross Exposure [EAD] RWA Average in %	CGCB	INST	RGLA	PSE	CORP	SME	RETAIL_ MORTGAG E	RETAIL_ OTHER	Total
01	EAD	0	78 553	0		0	0	56 453	436	135 442
01	Sum of RWA	980	13 238	0		978	0	2 069	44	17 308
[0,00% - 0,10%*]	weighted average	0%	17%	0%	0%	0%	0%	4%	10%	13%
02	Sum of EAD	0	3 079	0		17 284	0	92 906	3 422	116 691
[0,10% - 0,20%*]	Sum of RWA	0	1 025	0		1 908	2	8 135	558	11 629
[0, 10 /0 - 0,20 /0]	weighted average	0%	33%	0%	0%	11%	10206%	9%	16%	10%
03	Sum of EAD	0	385	3 165		107 180	14 087	55 501	3 850	184 167
[0.20% - 0.40%*]	Sum of RWA	0	400	1 567		34 681	1 201	7 955	1 236	47 040
[0,2070 - 0,4070]	weighted average	0%	104%	50%	0%	32%	9%	14%	32%	26%
04	Sum of EAD	1 419	18	42 989		161 855	52 740	54 567	3 011	316 599
[0,40% - 0,80%*]	Sum of RWA	1 642	12	31 891		78 496	25 220	15 516	1 515	154 292
[0,4070 - 0,0070]	weighted average	116%	65%	74%	0%	48%	48%	28%	50%	49%
05	Sum of EAD	7 198	10 333	22 972	484	154 523	82 560	9 146	3 102	290 319
[0,80% - 1,60%*]	Sum of RWA	7 130	11 465	14 376	354	113 199	52 941	3 851	2 320	205 637
	weighted average	99%	111%	63%	73%	73%	64%	42%	75%	71%
06	Sum of EAD	0	0	9 061		56 183	101 536	35 032	5 894	207 707
[1,60% - 3,20%*]	Sum of RWA	0	0	8 371		54 847	75 503	26 066	4 314	169 101
[1,00 /0 - 3,20 /0]	weighted average	0%	0%	92%	0%	98%	74%	74%	73%	81%
07	Sum of EAD	0	6 190	426		48 045	71 285	9 934	4 783	140 664
[3,20% - 6,40%*]	Sum of RWA	0	365	647		42 144	65 934	9 505	4 786	123 381
[3,20% - 0,40%]	weighted average	0%	6%	152%	0%	88%	92%	96%	100%	88%
08	Sum of EAD	0	230	2 232		7 545	12 501	14 335	2 551	39 395
[6,40% - 12,80%*]	Sum of RWA	0	0	1 779		12 582	13 269	20 227	2 688	50 547
[0,4070 - 12,0070]	weighted average	0%	0%	80%	0%	167%	106%	141%	105%	128%
09	Sum of EAD	0	105	14 651		43 470	47 335	223 892	8 284	337 737
[12,80% - 100,00%*]	Sum of RWA	0	0	18 590		10 471	13 947	241 447	5 647	290 101
[12,0070 - 100,0070]	weighted average	0%	0%	127%	0%	24%	29%	108%	68%	86%
Total gross exposure	e	8 617	98 893	95 496	484	596 086	382 044	551 768	35 333	1 768 721
Total risk-weighted	assets	9 752	26 505	77 221		349 306	248 016	334 771		1 069 035
Total weighted aver		113%	27%	81%	73%	59%	65%	61%	65%	60%

Table 25: Average risk weight in IRB portfolio

Risk Report – FY2012 Document version: v1.0 (2013.05.13) Page 50/79



	PD master scale - retail exposure									
	1	2	3	4	5	6	7	8	9	Total
EAD	56 888	96 328	59 351	57 578	12 248	40 926	14 717	16 887	232 176	587 100
Outstanding amount	56 455	92 929	57 114	56 249	10 758	38 639	11 612	16 615	231 784	572 156
Undrawn amount	433	3 399	2 237	1 329	1 490	2 288	3 105	272	392	14 944
Average CCF - %	104,24%	104,67%	107,87%	105,90%	108,70%	107,24%	106,39%	107,48%	104,12%	105,24%
Average LGD - %	24,13%	26,07%	32,99%	29,30%	34,61%	32,90%	38,63%	36,18%	38,28%	32,99%

Table 26: Average LGD and CCF for retail pools

	PD master scale - retail exposure											
Avg. LGD%	1	2	3	4	5	6	7	8	9	Total		
retail mortgage	23,9%	25,0%	31,3%	27,7%	25,9%	30,3%	28,7%	32,4%	37,4%	31,4%		
retail other	55,1%	55,1%	56,3%	55,1%	57,8%	47,7%	58,3%	57,6%	64,3%	58,6%		

Table 27: Average LGD per asset class

Using rating models in internal processes (use test)

IRB parameter estimates are used not only for the Bank' capital requirement calculations, but also in the following bank procedures and processes:

- definition of competent credit decision level
- credit decision, capital allocation
- portfolio monitoring
- portfolio limits
- pricing
- credit risk stress tests



Chapter VI – Market (trading) risk

Trading risk management

Definition

Market risk is the risk that the fair value or future cash flows of financial instruments will fluctuate due to changes in market risk factors such as prices (e.g. bond, security or commodity prices), rates (e.g. interest rates or foreign exchange rates) or other factors (e.g. spreads). This risk can arise from market-making, dealing, and position-taking on various financial instruments.

The Group classifies exposures to market risk into either trading or non-trading portfolios. The interest rate risks of the non-trading positions are included in banking book exposure thus they managed within the scope of ALM risk management (see next chapter).

Therefore the objective of trading risk management is to measure and report the market risk of the aggregate trading position at K&H, taking into account the main risk factors and specific risk related to these position-takings.

Governance of trading risk management

Within KBC group, trading risk management has been centralized. This decision has been taken in order to map the trading risk management organization on the centralized organization of the trading activities and to improve efficiency by avoiding duplication of tasks. The centralization implies that:

- The development of models, the measurement of the risk position, the monitoring and reporting is performed centrally; there is no need to duplicate the aforementioned tasks locally;
- > The Trading risk manager within K&H is responsible for:
 - o the analysis of outliers and stress tests;
 - the performance of parameter reviews;
 - the follow up on counterparty limits and operational risk tasks;
 - the support of local internal and external reporting.
- The related tasks with respect to operational and credit risk are governed by the group-wide policies (and procedures) for operational and credit risk.

Process of trading risk management

Detection and identification

The primary 'formal' tool for identifying and detecting risks related to the Trading activities is the mandatory New and Active Product Committee (NAPC) procedure. The aim of the Group Standard is to ensure that before new or modified products / activities / businesses are launched the organization is ready and able to properly process these products and that all legal, tax, compliance, accounting, risk management issues, etc. have been properly addressed upfront.

All entities of KBC Group active in the area of Trading and Sales are requested to implement the Group Standard for New Products Development and subsequently assess the compliance of local procedures with the Group Standard.

Every New and Active Product requires a business case that analyses the material risks and the way these will be managed (= measured, mitigated, monitored and reported). Every business case must be accompanied by a written advice of group or local Risk Management before submission to the NAPC. Each active product is reviewed in a 3 years cycle.

Risk Report – FY2012 Document version: v1.0 (2013.05.13) Page 52/79



Note that, twice a year, every entity needs to provide a comprehensive overview of its NAPC activity to Group Value and Risk Management (listing out all new products, either approved or rejected, and active product reviews together with a short description).

Measurement

A variety of measures is used to capture the market risk stemming from the trading activities like:

- Value-at-Risk (VaR)
- Economic capital (ECap)
- Basis Point Value (BPV)
- Concentrations
- Nominal position limits
- ➢ Etc.

The market risk for the trading portfolio is managed and monitored based on a VaR methodology. The KBC Group has chosen to use the historical VaR (hVaR) methodology to measure, manage and monitor market risks in the trading book. KBC's current hVaR methodology is based on: 10 days holding period and 99% one-sided confidence level, calculated on an un-weighted 500-day observation period.

There are also several stress tests applied in order to evaluate the potential impact that a specific stress event and / or 'extreme' movement in a set of financial variables can have on a firm's positions. K&H applies the KBC group-wide scenarios for analyzing stress tests but also developed local scenarios that reflect more the Hungarian historical and hypothetical scenarios.

Beside the hVaR calculations and stress-test, risk concentrations are also monitored via secondary limits: FX concentration limits to limit FX risk stemming from a particular foreign currency position, and basis-point-value (BPV) limits for interest rate risk. BPV limits are set per currency and per time bucket.

Monitoring

 \triangleright

In order to monitor market risk, limits are set, which are a means for authorizing specific forms of risk taking. Limits make explicit how much risk is considered to be 'an acceptable maximum' for a portfolio or a segment of a portfolio. Reference is made to a limit framework because:

- A combination of limits is used to monitor the market risk in KBC's and also K&H Trading activities (often a hierarchy, where each sub-segment has its own limits).
- A number of 'guiding principles' are defined, aimed at increasing coherency and consistency of risk monitoring across all trading activities subject to market risk.
 - A clear and unambiguous description is given of:
 - The risk limits and the way a limit's utilization is calculated.
 - The authority, responsibilities and interaction between the various actors involved.

The limit framework for Trading originates within the business and obtains enforceability through a formal decision process, involving Local and Group VRM, the Group Risk and Capital Oversight Committee (GRCOC), the Executive Committee of KBC Group (EXCO) and the Board of Directors of KBC Group.

K&H is monitoring hVaR global limit for the entire trading activity and BPV limits for the interest rate risk position per time bucket and per currency. There are also nominal limits applied for activities that are not in the scope of the hVaR limitation.

Analyze and advice

Risk Report – FY2012 Document version: v1.0 (2013.05.13) Page 53/79



An important task of Market Risk Department in K&H is to analyse data (results of risk calculations, positions, and so on) and to formulate advice regarding proposals submitted by the various business lines to the local and Group level risk committees.

Business proposals typically entail request for new or increased limits, changes to methodology, and so on. This task is formalized seeing that no limit request can be discussed at the level of the KBC unless it is accompanied by a recommendation from the local VRM. Typically, in its advice, local VRM will check whether the proposal is consistent with the existing methodology, limits and delegation framework (in case of a limit increase), overall strategy, and so on. It is important to understand that local VRM never has the authority to decide, but only gives advice regarding the perceived level of risk. In order to do so, local VRM also offers limits usage studies and comparisons with other entities of the group.

Reporting

Although reporting is done through various channels, Trading Risk Management in KBC (abbreviated as RMA hereafter) itself has opted to bundle a large part of its reporting on its dedicated 'Risk Management' intranet site, named eRIS and GroupNet (part of KBC's intranet).

eRIS contains detailed reports for Global Treasury and all related entities (with the possibility to drill down to lower levels for more detailed results. The site also contains back-testing, stress testing and limit-overrun information. Access is granted to senior management (EXCO and MC members) as well as to Global Treasury staff, local risk managers and local Treasury traders in K&H.

In addition, RMA has set up a website on KBC's GroupNet. The site contains, amongst others, a section dedicated to KBC's limits framework, which can be regarded as RMA's 'bible' seeing that it gives an overview of all limits for treasury and equity, the overrun delegations and all supporting decisions. In addition, the latest version of the VaR model documentation is made available on this website. The site is updated at each change by RMA and hence presents - at any moment in time - the latest stand with regard to KBC's limit framework and risk amounts.

Next to eRIS and GroupNET, communication through traditional, paper channels still remains important. Finally, RMA also does a lot of ad-hoc reporting (to the Board, Rating Agencies, Regulators, Audit Committee.

K&H Market and Liquidity Risk Department also provides daily an extract of the available trading exposure information for local traders, head of Treasury and head of Local Value and Risk Management Division by using eRIS. Limit utilization report is monthly presented to the local Executive Committee for information (via monthly Integrated Risk Report) and quarterly to the Board of Directors. The Audit Committee is also quarterly informed about main Market Risk indicators and issues.

Response

Once risks have been identified and assessed, all techniques to manage the risk fall into one or more of the following categories: accept the risk, transfer the risk to another party, reduce the risk or avoid the risk by not performing a specific activity that could carry risk.

As was said before, the ultimate risk appetite for the KBC Group is set by the Board, which is refined into a detailed limits framework by the Group EXCO and the GRCOC. Within the boundaries of this limit framework, it is up to the business to decide how to manage risk (accept/transfer/reduce/avoid).

In the case that 'too much' risk is taken (resulting in a limit break) it is line management which decides how to act: allow the over-limit within the boundaries set by the delegation authority framework or decide to cut back or hedge the risk. In the case of an over-limit outside of delegation authority, it is up to line management to decide to ask for approval or initiate other actions to cut back the exposure within the limit. Note that, for new activities a specific NAPC procedure is in place which investigates whether a particular new activity 'fits' K&H's overall risk profile.

Risk Report – FY2012 Document version: v1.0 (2013.05.13) Page 54/79



Capital charge for market risk

The Bank uses the standard method for the calculation of its capital requirement of the trading book positions, thus internal model is not used for capital requirement measurement.

For the local regulator (PSZÁF) the Bank every day calculates the sum of capital requirement for bonds and other securities, together with deposits and derivatives. Additionally, the capital requirement of the Bank's foreign currency rate risk and commodity risk is also calculated and reported daily.

Moreover, based on the standard method, the Bank prepares an additional report monthly for PSZÁF regarding the sum of the capital requirement of bond's and share's position risk, foreign currency rate risk and commodity risk. The next table shows the market risk capital charge for K&H Bank.

Regulatory capital requirements for market risk										
Risks	Value of position (mIn HUF)	Capital requirement (mIn HUF)								
Position risk of bonds	109 230	1 571								
Position risk of shares	9 930	351								
Foreign currency rate risk	5 625	204								
Commodity risk	0	0								
TOTAL	124 785	2 126								

Table 28: Capital requirements for market risk of K&H Bank

Quarterly the bank reports to PSZAF the large risk counterparties as well. The total was HUF 102,661 million at year end. In connection with this value the Bank did not have to allocate additional capital requirement. This is due to the fact that there was no large risk client with trading book risk who exceeded the determined percentage of the guarantee capital (25% since 2011).



Chapter VII – Operational risk

Operational risk management

Operational risks are inherent in every material activities, products, processes, and systems. The operational risks cannot be completely eliminated but using sound control framework these risks can be mitigated to an acceptable level. When controls fail to adequately perform, operational risks can result in financial loss, damage to reputation, have legal or regulatory consequences. Operational risk management refers to the structural and repetitive tasks of handling these kinds of operational risks.

Definition

In line with KBC Group, K&H applies the same definition for operational risk which is similar to the one given in the Basel II Capital Accord and the Capital Requirements Directive. That is:

"Operational risk is the risk of loss resulting from inadequate or failed internal processes, people or systems and from external events."

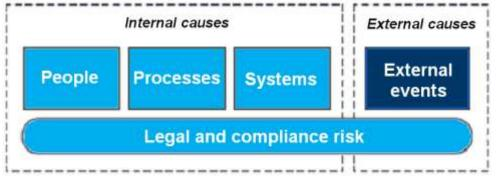


Figure 5: Schematic figure on the definition of operational risk

The definition of operational risk at K&H includes the risk of fraud, as well as legal and compliance risks but it excludes strategic and systemic risks. K&H takes reputation risk into account to a certain level that is the impact of incidents on the K&H's reputation is taken into consideration when establishing vulnerability to operational risk incidents.

Principles of operational risk management in KBC Group

Following principles apply for the development and implementation of the methodology for the management of operational risk in KBC Group:

- > main responsibility lies in the line management
- the management of operational risk is an on-going and iterative process
- the focus is on key operational risks
- > all group entities must implement the approved group strategy
- the pace of implementation of the methodology and the prioritization is set by the business, within the overall framework approved by the Group Risk Management Committee
- end-to-end approach is applied that the methodology covers all aspects of the management of operational risk
- the methodology for the management of operational risk is developed centrally by the Group Value and Risk Management Directorate in close cooperation with representatives from the Business and Internal Audit
- the methodology must be intuitive and easy to understand

Risk Report – FY2012 Document version: v1.0 (2013.05.13) Page 56/79



KBC framework for operational risk management

According to the aforementioned principles, KBC developed a single global framework to manage operational risk throughout KBC Group. This single framework consists of a governance model, a unique methodology, a single set of concepts and tools, centrally developed supporting ICT applications for reporting and monitoring operational risks.

These sets of provided concepts and tools are understood as the main pillars and building blocks of operational risk management within KBC Group which is referred to as 'KBC Group Operational Risk Management Framework'.

The framework covers all aspects of managing operational risk end-to-end, from risk identification to reporting. KBC Group implemented the use of a uniform set of processes, risk event types and risk mitigating/measuring methods. Processes and risk event types together are used as common and universal/uniform framework of reference for reporting purposes. The mitigating controls are the proper segregation of duties and responsibilities, access management, reconciliation and monitoring processes.

The current tools for the management of the operational risk are intended to cover the whole spectrum of expected, unexpected and even catastrophic loss events.

Implementing the framework in KBC Group entities

As a rule new entities should catch up with the other KBC Group entities that are in the same category in terms of KBC's risk materiality after an initial period of 3 years after the closing of the acquisition / start of the new activities.

Since K&H is deemed as a material entity for KBC in terms of operational risks therefore K&H is within the scope of this framework developed for operational risk management. This means that the same principles, processes and tools have to be applied in K&H and most of them are already or started to be implemented in K&H as well.

Operational risk governance

A clear definition of the respective roles, responsibilities, the communication and reporting lines of all parties directly or indirectly involved is a prerequisite for the successful management of operational risks.

Framework of risk governance in KBC Group

In KBC Group, the operational risk governance framework is defined for group, local entity and business line levels.

Key players in operational risk governance

Group Risk Management Committee

The Group Risk Management Committee (GRMC) the highest-ranking body responsible for the management of operational risks for the entire KBC Group. The GRMC advises the Group Executive Committee on the group-wide framework for managing operational risks and monitors the implementation of this framework throughout the group – including in the new group entities – and oversees the main operational risks. The GRMC also advises the Group Executive Committee on setting the internal capital targets that are consistent with the Group's operational risk profile and operating environment.

The GRMC is chaired by the Group CRO, the ordinary members are the Local CROs.

Group VRM – operational risk division

Risk Report – FY2012 Document version: v1.0 (2013.05.13) Page 57/79



The operational risk division within the Group Value and Risk Management Directorate (Group VRM-OPR) in KBC is responsible for the definition of a comprehensive group-wide framework for the management of operational risk and the approval thereof by the GRMC.

As a consequence, the Group VRM-OPR is primarily responsible for defining the operational risk management framework for the entire group. This framework is submitted to the GRMC for approval. The unit is also responsible for overseeing the practical implementation of this framework by line management. In addition, it supervises the quality of the risk management process, analyses the main risk data and reports to the GRMC.

Local VRM – operational risk department (Non-financial Risk Department

The local Value and Risk Management – Operational risk department (Local VRM-NFR) acts as the local point of contact/entry for Group Value and Risk Management with respect to operational risk issues and matters. As such the NFR department is e.g., responsible for:

- communication of the 'Group Operational Risk Management Framework', concepts, etc. within the own organization
- coordination of the implementation and proper functioning of the framework within the own organization
- providing training and coaching to local 'Local Operational Risk Managers' (LORMs)
- monitoring progress of implementation and the proper functioning of the framework

The NFR department reports to the CROC meetings, organizes the Crisis Committee meetings, and takes part in the local Operational Risk Council meetings as well. The Local VRM-NFR is also responsible for the quality and timing of all reporting to the:

- Capital and Risk Oversight Committee (CROC)
- Group Risk Management Committee / Group Value and Risk Management (GVRM)
- local regulators

Line management

The main precept of operational risk management is that ultimate responsibility for managing operational risk lies with line management.

The line management of each KBC Group entity or business area is expected to observe and implement the operational risk management framework and all decisions related thereto (e.g. decisions made by the GRMC, CROC, Country Team, Executive Committee, or others) to the extent that such decisions are consistent with their own local obligations or would infringe on the legitimate minority interests where the subsidiary is not wholly owned.

Local operational risk managers (LORMs)

In order to adequately manage operational risks within the different business lines, the line managers are assisted by one or more *'local operational risk managers'* (LORMs). KBC defined processes to cover all business territory operating in a bank and for each process nominated responsible LORMs should be assigned.

The main task of a LORM is putting risk management on the agenda of their business area and keeping it there. LORMs organize and facilitate the implementation and proper functioning of the *KBC Group Operational Risk Management Framework*' in their area.

As such Local Operational Risk Managers are responsible for the:

- > actual implementation of operational risk management framework and methodology
- > monitoring and reporting of operational risks for their area
- analysis of findings,
- ensuring that the right lessons are learned
- proposing an adequate risk response to their line management
- other risk related duties

Risk Report – FY2012 Document version: v1.0 (2013.05.13) Page 58/79



Local Operational Risk Managers belong to the business. They report hierarchically to the senior line management. There is however a functional reporting line to the independent Value and Risk Management function, NFR. The activity of LORMs is also supervised by the Operational Risk Councils.

Internal Audit

Internal Audit also has a crucial role to play in the management of operational risk. Internal Audit closely cooperates with the business for identifying key risks (during risk self assessments), proposing appropriate mitigation measures, etc. Internal Audit acts thereby as a challenger of the risk tolerance of the business. As a consequence, Internal Audit and the business are involved right from the beginning in the development of all building blocks of the operational risk management framework.

Internal Audit's role is to provide assurance on the correct implementation of the operational risk management framework and the outcome of the various operational risk management exercises. This could be done through specific audit assignments or in the framework of the regular audit program.

Last but not least Internal Audit has a standing invitation to attend all Operational Risk Council meetings as an observer.

Operational risk governance in K&H

At K&H, the Non-financial Risk Department (NFR) within Value and Risk Management Division is responsible to adapt these KBC standards and instructions and also to give professional back-up for line management and *'local operational risk managers'* (LORMs) to get through these tasks.

K&H NFR organizes the Crisis Committee quarterly, and reports to Capital and Risk Oversight Committee for the management about the work done on operational risk field. These meetings have standard agenda points like the result of the performed risk self assessments and the status of group standard assessments, a report on loss events and also include the compliance incident reports.

As a consensus seeking and discussion forum Operational Risk Council meetings are held quarterly for each business lines as:

- > ORC Credits Corporate
- ORC Credits Retail
- > ORC Consumer Finance
- > ORC Market Domain & Custody
- > ORC Insurance
- > ORC Asset Management
- ORC Payment
- ORC Trade Finance
- > ORC ICT
- ORC Leasing
- > ORC Banking Sales Channels and Support
- ORC Finance and Procurements
- ORC Supporting Functions



Building blocks of operational risk management

The following chapters are structured along the six key steps of risk management as it was described earlier, introducing the various set of concepts and tools developed for each process step of operational risk management. This toolkit is also implemented and used in K&H.

Detection and identification

The following tools are used to detect and identify operational risks in KBC Group entities.

Global Risk Scans (GRS): The GRS is a top down scenario-based questionnaire, asking top management to report on their major concerns, as well for operational as for business risks. This mandatory exercise is done on a yearly basis.

Risk Self-Assessments (RSA): These bottom up assessments focus on actual (= residual) key operational risks at critical points which are inherent in all material products, activities, processes and systems but not yet properly mitigated.

RSAs are forward-looking and allow taking into account future evolutions and developments. Line management and LORMs have to plan RSAs for 3 years using the process definitions and their professional experiences on the given business territory.

Case Study Assessment (CSA): This is the process of testing and assessing the level of protection of the current control environment against severe operational risk events that have actually happened in the banking or insurance industry.

Group Key Controls: Principles that ensure an integrated management of group level key risks, as well as appropriate control and mitigation of material inherent risks of processes defined at KBC Group level. The Group Key Controls ensure a standardised management of major operational risks in the entire Group.

Measurement

The following tools are used to measure operational risks in KBC Group entities.

Loss Event Database (LED): KBC Group has been uniformly recording all operational losses of 1 000 Euros or more in a central database since 2004. This database also includes all legal claims filed against group companies. K&H was decided to report to the central database each and every loss event regardless of the loss amount.

Key Risk Indicators (KRI): KRIs are measurable metrics or indicators that track the exposure to loss or other potential incidents. KRIs may be relevant for the whole organization or only parts thereof. KRIs aim to combine the measurement of risk with the actual management of risk in a very pragmatic way that is immediately relevant for the business. Most important KRIs are reported to the CROC.

Monitoring / Limit setting

Operational risks and loss events are monitored via KBC internal benchmarking and external benchmarking as well to a certain extent.

Currently, no hard limits are set concerning operational risks just certain risk limits are defined in terms of the Key Risk Indicators. In a later stage, risk limits may be defined in terms of operational risk capital charge as well.

Analyze and advice

Risk Report – FY2012 Document version: v1.0 (2013.05.13) Page 60/79



The operational risk framework provides the tools that help line management and senior management analyze operational risks in the organizational units that are within their remit.

These tools also help identify and analyze significant threats and initiate action to be taken via the appropriate channels created under this framework and provide advice on how to mitigate key risks.

Reporting

<u>Internal</u>

The Capital and Risk Oversight Committee is responsible for a high level monitoring of the operational risk management framework. This monitoring (reporting) includes among others the:

- > development and maintenance of adequate controls of operational risks
- reliability of operational risk management data, both financial and non-financial, reported or disclosed internally and/or externally
- > compliance with laws, internal and external regulations and procedures
- ensuring resources for the management of operational risks
- > systematic review of significant operational risk related loss events that happened in K&H

The Minutes of the Operational Risk Council meeting are distributed to the CROC.

<u>External</u>

K&H regularly prepares reports and information materials for KBC Group Risk Management concerning the main operational risks of K&H Group, as well as the status of internal controls and risk management processes.

A report on the (consolidated) operational risk capital requirement is sent to KBC VRM every year in March.

As part of statutory reporting, K&H regularly submits reports to the Hungarian Financial Supervisory Authority (HFSA) and the National Bank of Hungary on its operational risk management methodology and any changes thereto. A regular (quarterly) report is sent to HFSA on operational risks capital requirements as well.

Response

The following tools are used to mitigate operational risks in KBC Group entities.

Group Standards (GS) / Group Key Controls and Zero Tolerances: Group Standards are key principles for controlling or mitigating otherwise major inherent risks. The Group Standards are being transformed to Group Key Controls as a part of the new concept in KBC's operational risk management framework.

The implementation starts with a Group Standard Assessments ("GSA") that aims to benchmark the current status of internal controls against the best practice embedded in the Group Standards. Each group entity has to translate these group standards into specific local procedures. Local management is responsible for an intelligent translation of Group Standards taking into account the local situation, legislation, etc.

The implementation of Group Standards is monitored by the Local and Group Value and Risk Management and is reported to the CROC.

Recommended Practices (RP): Recommended Practices are a "light version" of the Group Standards. Recommended Practices are control principles to help line management defining appropriate controls for key operational risks.

Risk Report – FY2012 Document version: v1.0 (2013.05.13) Page 61/79



These help sharpen the internal controls against key risks that 1) were identified during Risk Self-Assessments, 2) are inherent in new activities started by a group entity, 3) have manifested themselves through a significant loss event, or 4) were identified by Internal Audit during an audit assignment.

Insurance: Unexpected losses can be covered by insurance. The KBC Group Insurance Programme covers large-amount operational risks that KBC Group entities are exposed to. This is supplemented by other local insurances. Group Legal manages the KBC Group Insurance Program.

Capital charge: The unexpected losses due to operational risks are covered by the allocated capital charge. KBC applies the *'Standardized Approach'* (TSA) for the calculation of regulatory operational risk capital (see later for more details).

Capital charge for operational risks

Approach

In 2002, KBC has decided managing the operational risks according to the 'Standardized Approach' (TSA) as stipulated in Basel II and calculating capital charge for operational risks in line with these rules. KBC Group wants to focus in first place on the actual (qualitative) management of operational risks, rather than concentrate on the optimization of the operational risk capital charge via use of a financial model. K&H applies the 'Standardized Approach' since the first of January 2008.

Nevertheless, KBC applies the same strict standards as required under the 'Advanced Measurement Approach' (AMA) as it was indicated in the previous chapters. The current KBC approach does not, however, preclude a switch to the 'Advanced Measurement Approach'.

The consolidated operational risk capital numbers are submitted for approval to the Group Operational Risk Committee on yearly base.

Calculation of capital charge

Under the 'Standardized Approach', the total capital requirement for operational risk is the simple sum of the capital requirements calculated per 'Basel Business Line'. The capital for each business line is calculated by multiplying the 3-year average eligible gross operating income by the 'beta factor' assigned by the Capital Requirements Directive to that business line.



Chapter VIII – ALM risk

ALM risk management

Definition

Asset & Liability Management

Asset/Liability Management (ALM) is the process of managing a credit institution's structural exposure to macroeconomic risks. These risks include:

- ➢ interest rate risk,
- > equity risk,
- > real estate risk,
- foreign exchange risk,
- inflation risk,
- credit risk (limited to the investment portfolios).

'Structural exposure' encompasses all exposure inherent in the commercial activity of the bank or the long-term positions held by the institution. This includes all activities with the exception of the exposures taken in the trading activities of the group (i.e. activities with a short holding period). Trading activities are consequently not included.

Specifically, this covers two kinds of positions:

- All positions stemming from client driven production in banking;
- Positions for the reinvestment of own equity.

<u>ALM risk</u>

As a consequence of the above, ALM risk is the potential negative deviation from the expected net asset value of the financial investment book due to changes in the level or in the volatility of market prices. ALM risk can also be defined as the volatility of the net asset value due to changes in market risk factors (e.g. equity prices, interest rates, etc.).

The ALM risk drivers of K&H Bank are interest rate risk and foreign exchange risk since all other risks are not present significantly in K&H Bank. At K&H, ALM risk is managed by the Treasury ALM unit under the supervision of the Market and Liquidity Risk Department.

Governance applicable to ALM risk management

The main purpose of ALM is to optimize the risk/return profile of the institution, subject to the risk tolerance limits set by the Board of Directors. Therefore the highest authority with regard to ALM ultimately remains the Board of Directors (BoD);

- The Executive Committee (EXCO) is responsible for implementing the ALM strategy as approved by the BoD;
- \triangleright

Material entities as K&H, has to comply to the full extent with the requirements of KBC governance:

- Set-up of a Risk Committee (CROC) and an ALM risk management department that is independent of the business
- The role and responsibilities of the CROC should be defined in a charter that meets the criteria approved by the Group RCOC
- Implement KBC ALM methodology (e.g. definition of benchmarks, profit-sharing formulas, prepayment modelling, etc.)
- Compliance with KBC ALM reporting requirements (e.g. deliver all elements of periodic and ad hoc group-wide ALM reports; produce local reports according to group standards).

Risk Report – FY2012 Document version: v1.0 (2013.05.13) Page 63/79



At K&H Group the local CROC is controlling the value creation and the risks of the banking book. K&H ALM (Asset and Liability Management) is in accordance with international and KBC Group standards. K&H Group applies the KBC ALM risk management methodology. Risk tolerance levels are decided and allocated by the KBC Group RCOC.

Process of ALM risk management

Detection and identification

Primary formal means of identifying and detecting risk is the mandatory New and Active Product Committee (NAPP) procedure. The aim of this Group Standard is to ensure that before positions are taken in either new, either in active products, the organization is ready and able to properly process these products and that all legal, tax, compliance, accounting, risk management issues, etc. have been properly addressed upfront.

In line with the general framework for NAPP's in KBC, ALM is integrated into each business lines' specific NAPP which tackle the modelling, accounting and other issues related to investments in new or active products in ALM positions. All entities of KBC Group active in the area of Asset and Liability Management are consequently requested to implement the Group Standard and to assess the compliance of local procedures with the Group Standard.

More specifically this means that the NAPPs should consider the pricing of the ALM risks attached to the new or active products. Every product in which ALM positions are taken, requires a business case that analyses the material risks and the way these will be managed (i.e. measured, mitigated, monitored and reported). Every Product business case must be accompanied by a written advice of GVRM ALM Risk / local VRM ALM Risk before submission to the NAPP.

Measurement

A variety of measures is used to capture the ALM risk stemming from the ALM activities within the entities of KBC Group:

Value at Risk

Because of the adoption of value as the central concept in the value and risk management of KBC and therefore also in ALM, but also because of the growing importance of the value concept in the new accounting framework (IFRS) and the new regulatory frameworks the principal ALM limits are set in terms of maximum volatility of the value of the ALM portfolios or the Value-at-Risk (VaR). This VaR captures the risk from all ALM risk drivers mentioned above (where models exist) and summarizes these risks into one figure.

The ALM VaR limit is calculated for a 99% confidence interval and a one year holding period.

However, this time the VaR calculations are done using parametric VaR (pVaR) approach and limited to the interest rate risk of the banking book since K&H Group does not assume any equity or real-estate risk in the banking book.

Basis Point Value

A specific measure used with respect to interest rate risk is the Basis Point Value (BPV). The BPV represents the change in Fair Value due to a parallel shift in the interest rate curve of 10 basis points (i.e. 0.10%). The BPV provides the CROC with insight in the positions taken, as the direction of the risk is known. Moreover, the BPV can be easily aggregated. On a more ad-hoc basis also results of non-parallel shifts on the economic value are calculated and monitored (next to the fact that this risk is included in all VaR calculations).

Risk Report – FY2012 Document version: v1.0 (2013.05.13) Page 64/79



Interest rate gaps

Interest rate gaps are an additional interest rate risk measurement tool which is reported periodically. It is one of the basic methods for the analysis of interest rate sensitivity. A positive cumulative gap means a net excess of assets to re-price in the corresponding time bucket. Hence a positive cumulative gap helps the bank to increase its net interest margin in case of an increase in the interest rate curve.

Scenario analysis and stress tests

Scenario analyses and stress tests on individual risk drivers as well as on the overall ALM risk drivers are used to measure the ALM risks to which KBC Group is exposed.

The BPV tables below presents the results of stress testing of the economic value of the Banking Book at year end. Stressing was done based on the scenarios of 10, 100, 200 BP parallel shifts in yield curves. Banking book is limited in BPV by an internally set limit; K&H performed within this limit during the year.

Denomination	BPV in million HUF		Denomination	BPV in million HUF
10 bp parallel, UP s	cenario		10 bp parallel, DOV	VN scenario
CHF	-48.4		CHF	48.8
EUR	-110.6		EUR	111.3
HUF	-530.6		HUF	532.8
USD	8.6		USD	-8.6
TOTAL	-680.9		TOTAL	684.3
100 bp parallel	, UP scenario		100 bp parallel, DC	OWN scenario
CHF	-462.7		CHF	511.5
EUR	-1 075.2		EUR	1 146.3
HUF	-5 207.6		HUF	5 431.0
USD	85.8		USD	-86.9
TOTAL	-6 659.7		TOTAL	7 001.9
200 bp parallel	, UP scenario		200 bp parallel, DC	OWN scenario
CHF	-882.6		CHF	1 078.9
EUR	-2 086.1		EUR	2 371.2
HUF	-10 205.2]	HUF	11 100.0
USD	170.7]	USD	-174.8
TOTAL	-13 003.2	1	TOTAL	14 375.3

Table 29: Stress testing results of banking book positions

Monitoring & Limit settings

In order to monitor risk, limits are set, which are a means for authorizing specific forms of risk taking. Limits make explicit how much risk is considered to be 'an acceptable maximum' for a portfolio or a segment of a portfolio. In K&H, as being part of the KBC Group, an ALM activity risk limit framework exists consisting of a hierarchy of several limits.

The combination of the goals & constraints and the risk drivers included in ALM gives a clear view on the ALM limits framework that has to be elaborated upon. A limits framework needs to be reviewed periodically in order to safeguard its relevance. As such, a procedure is in place for establishing and reviewing these limits in order to assure that the limits framework remains effective. This procedure is called the yearly 'limit review process'.

Since in K&H Group the majority of the ALM is covered by interest rate risks, the tolerance level is limited in BPV terms. The interest rate risk is also measured with scenario analyses on the net interest income (see before). ALM VaR limit exists on KBC group level but not on K&H level.

Risk Report – FY2012 Document version: v1.0 (2013.05.13) Page 65/79



Analyze and advice

An important task of local VRM (specifically Market and Liquidity Risk Department in K&H) is to analyze data (results of risk calculations, positions, and so on) and to formulate advice regarding proposals submitted by the various business lines to the CROC. In this way the analysis and advice function of Risk Management could be split in a proactive and a more reactive role.

The proactive role is the one in which local VRM analyses the results of its value & risk calculations, of market evolutions, industry trends, new modelling insights and changes in regulation, etc.; and formulates advices to the CROC to change or refine either measurement methods, risk appetites (limits), hedging methods or strategic positions. Advices in this context are given in the periodic (mostly monthly) reporting, but can also be given as separate proposals addressing specific issues.

The reactive role is the one in which local VRM issues its mandatory advice on business proposals which typically entail request for new or increased limits, new investment instruments, retail products with specific ALM features, etc.

Typically, in its advice, local VRM will check whether the proposal is consistent with the existing methodology, limits and delegation framework (in case of a limit increase), overall strategy, and so on. It is important to understand that local VRM never has the authority to decide, but only gives advice to the decision making body (in most cases the CROC).

Reporting

The following paragraphs describe the ALM reports drawn up on a periodic basis by Risk Management.

- BPV Limit Monitoring report monthly to local and Group VRM
- VaR calculation report monthly to KBC local and Group VRM
- Net Interest Income simulations monthly to local and Group VRM
- Capital and income sensitivity analyses under imposed interest rate scenarios monthly to local and Group VRM
- > As part of the monthly Integrated Risk Report to the Executive Committee.

The K&H Board of Directors and the Audit Committee is also informed quarterly about the main ALM risk indicators and limit utilization.

Response

Creating economic value is the primary objective of Asset & Liability management in KBC and K&H. The role of ALM in the value creation process is limited to supplying the market consistent pricing of ALM risks to the business units (transfer pricing) in order to allow the business units to take well-considered transactional pricing decisions. Moreover, it is also necessary for ALM to set the appropriate risk/return profile (i.e. optimizing it) by:

- Changing the activity mix in general that risk/return trade-off is in line with the expectations of the shareholders and in line with their maximum risk tolerance;
- > And more specifically in ALM context by making hedging or investment mix decisions such that it fits better with shareholder preferences / market expectations.

CROC/EXCO/BoD at Group or local level determine the risk/return profile that the company wishes to take by specifying the minimum and maximum VaR limits by risk driver as discussed earlier. The difference between the minimum and maximum limits gives some room for tactical and operational investment decisions by the CROC/investment manager. These decisions lead to the actual investment mix of the Bank.

Risk Report – FY2012 Document version: v1.0 (2013.05.13) Page 66/79



Chapter IX – Liquidity risk

Liquidity Risk Management

Definition

Liquidity risk is the risk that an organisation may not be able to fund increases in assets or meet obligations as they fall due, unless at an unreasonable cost. Therefore liquidity risk is the risk that the Group will be unable to meet its payment obligations when they fall due under normal and stress circumstances.

A liquidity crisis will only occur because of problems in other risk domains such as credit risk, operational risk or market risk. Trying to assess the impact of such liquidity crises (with preceding events in these other risk domains) via e.g. stress testing, is an inherent part of KBC Group's liquidity risk management framework and K&H Group liquidity policies.

Scope of liquidity risk management in KBC Group

The principal objective of KBC's liquidity management is to be able to fund the group and to enable the core business activities of the group to continue to generate revenue, even under adverse circumstances.

Liquidity risk management framework in KBC Group and therefore in K&H as well, covers the liquidity funding risk, not the market liquidity risk. During the second half of 2009, a more refined liquidity framework was set up, founded on the following pillars:

- > operational liquidity risk management
- structural liquidity risk management
- > contingency liquidity risk management

Within the scope of liquidity risk management, KBC's framework focuses on these 3 important complimentary aspects of funding liquidity risk.

Operational liquidity risk management

Operational liquidity management is conducted in the treasury departments, based on estimated funding requirements. Maturities and expected savings and demand account withdrawals are taken into account, as are additional funding needs due to unused credit lines, etc. Operational liquidity management is monitored per entity and on a group-wide basis by the Group Value and Risk Management Directorate.

Structural liquidity risk management

KBC Group's funding structure is managed so as to maintain substantial diversification, to minimise funding concentrations, and to limit the level of reliance on wholesale funding (gross and net of repos). Therefore, the forecast structure of the balance sheet is reviewed regularly and the appropriate funding strategies and options developed and implemented. KBC's liquidity framework applied in K&H as well ensures that net funding collected from non-core sources is at all times limited by the liquidity buffer of government bonds and other eligible collateral.

Contingency liquidity risk management

Contingency liquidity risk is assessed on the basis of several liquidity stress tests, which measure how the liquidity buffer of KBC group banks changes under stressed scenarios. The liquidity buffer is based on assumptions regarding liquidity outflows (e.g., retail customer behaviour, professional client

Risk Report – FY2012 Document version: v1.0 (2013.05.13) Page 67/79



behaviour, drawing of committed credit lines, etc.), as well as on assumptions regarding inflows resulting from actions to increase liquidity (e.g., 'repo-ing' the bond portfolio, reducing unsecured Interbank lending, etc.).

The liquidity buffer should be sufficient to cover liquidity needs (net cash and collateral outflows) over

- (a) a period that is required to restore market confidence in the group following a KBC specific event, and
- (b) a period that is required for markets to stabilise after a general market event.

The overall aim of the liquidity framework of KBC is to remain sufficiently liquid even in stress situations, without resorting to liquidity-enhancing actions which would entail significant costs or which would interfere with the core business of the banking group.

Exposures taken into account

Different from the scope of ALM, liquidity management also covers the trading transactions in the banking entities, and not only the "structural" positions. So for liquidity management purposes, the full group's (consolidated) balance sheet and off-balance-sheet positions are considered.

It is beyond doubt that in principle all existing transactions have to be taken into account for assessing liquidity risk. Yet, for liquidity risk also future business has to be considered. Structural liquidity risk is assessed by, amongst other things, incorporating expected future events in the current positions. These future events can have liquidity improving (e.g., new long-term funding program) as well as a liquidity worsening impact (decrease of retail deposits, increase of credit volumes ...).

Governance of liquidity risk management in KBC Group

KBC's approach with regard to liquidity risk management strikes the golden mean between centralization and decentralization. This choice is based on the view that liquidity has specific features that are managed best locally and that some legal limitations make liquidity transfer within the group difficult. To this approach, a central supervision and support is added so that in critical situations, the local entities are supported centrally.

On the one hand, the following important responsibilities are centralized in KBC:

- It's up to Group VRM in KBC to propose a uniform group-wide liquidity risk management framework (policies, roles & responsibilities, measures, limits);
- Group VRM also continuously monitors and frequently reports KBC Group liquidity risk to the responsible group committees;
- Group RCOC delegated the day-to-day monitoring of the group-wide operational liquidity position to Global Treasury:
 - o It manages the long term wholesale funding of the KBC Group centrally;
 - A major part of the liquid collateral in the group is managed at the repo desk in Brussels. More specifically, KBC Bank Group has a vast amount of liquid government bonds which can easily be sold in the market, repo-ed or pledged with the central bank in order to support the other entities in case of a liquidity problem;
 - The insight in the operational liquidity position is improved by making use of an information report which is delivered by the entities to the Global Treasury on a daily basis. This report contains both quantitative (liquidity position and gap for the next week, overview of available marketable assets, etc) and qualitative elements (ad hoc events, borrowing capacity with other banks, etc.).
 - It plays a central role in the contingency liquidity planning and crisis management.

Yet, on the other hand, a local first line responsibility remains for liquidity risk monitoring and management (within the centrally defined limits):

Local management has the best view on the specific characteristics of the local market, products, funding sources and capabilities;

> Risk Report – FY2012 Document version: v1.0 (2013.05.13) Page 68/79



- Day-to-day liquidity management is the responsibility of the individual subsidiaries and branches. Apart from the group framework the local entity can have locally imposed limits (depending on the branch, local regulator, ...);
- The local treasury department takes care that individual cash positions are squared at the end of the day and that the externally and internally imposed liquidity limits are fulfilled at any time;
- The LVRM units perform an independent check to see if the liquidity position complies with the imposed limit. They report to both the local CROC and GVRM (which in turn reports to the Group RCOC);
- All major subsidiaries have a portfolio of liquefiable assets which can be sold in the market, repo-ed or pledged with the central bank in case the normal liquidity measures would not prove sufficient under a stress scenario;
- This way of working sensitizes local management for liquidity risk issues;
- It avoids possible regulatory/legal hurdles (i.e. specific regulation of local Financial Regulators);
- Requirements with regard to liquidity reporting to local Financial Regulators and adhering to their imposed limits can be better followed up thanks to the closer relationship.

Key players in liquidity risk management

At K&H, ALM risk is managed by the Treasury ALM unit under the supervision of the Market and Liquidity Risk Department. Yet, it is not managed nor measured in the way like other ALM risk drivers are taken into account. Instead, this risk is managed by a separate set of policies, rules and limits because of its specific nature. Liquidity risk is considered to be a so-called "second order risk".

Responsible committees

As is the case for the general risk management framework in KBC Group, also for liquidity risk management the following applies:

The highest authority with regard to liquidity risk ultimately remains the Board of Directors (BoD). The BoD is responsible for the approval and periodic review of strategies, key policies and primary limits. The BoD is assisted/informed/advised in these tasks by the Audit Committee (AC), which is a specialized sub-committee of the BoD.

The Executive Committee (EXCO) is responsible for implementing the liquidity strategy as approved by the BoD and proposing appropriate limits in accordance with the risk appetite defined by the BoD.

The Group RCOC in KBC is responsible for proposing an appropriate liquidity management framework, monitoring the KBC Group's liquidity position and deciding on mitigating/corrective actions if necessary.

Responsible entities for liquidity risk management

Group VRM is responsible for defining the group-wide liquidity risk management framework and appropriate liquidity risk measures. Group VRM is also responsible for making proposals on the overall limit setting, analyzing and frequently reporting on the KBC group's liquidity risk position to all the external and internal (primarily Group RCOC) stakeholders.

Next to this, local value and risk management (LVRM) is also involved in the process, and is responsible for defining additional local limits, monitoring the local liquidity risk position and reporting it to local stakeholders (local CROC) as well as to GVRM.

Dealing room (under the supervision of the Global Treasurer), as well as local investment functions play an important role in the day to day/intraday liquidity management process.

Risk Report – FY2012 Document version: v1.0 (2013.05.13) Page 69/79



Process of liquidity risk management

Detect and identify

Liquidity funding risk is not linked to a specific (new) product, but rather a risk that arises from the overall portfolio of funding sources and assets. Liquidity risk is however one of the factors that is taken into account when assessing new commercial strategies or products. This is always done by looking at the impact on the overall liquidity position as discussed below.

Measure

KBC's and K&H's liquidity risk management framework focuses on 3 important aspects of liquidity funding risk. All measures (for operational, structural and contingency liquidity) are based on a combination of "stock" and "flow" assumptions. Concrete assumptions will differ between these different aspects though.

- Stock assumptions: e.g. assets that can be sold or repo-ed (with assumptions on availability of markets and applicable haircuts), or credit lines that can be drawn. It is clear that having a large pool of "marketable" assets (such as NBH eligible collateral) has a positive impact on the liquidity position, while e.g. having a large amount of committed credit lines to clients has a negative impact on the liquidity position because of the potential withdrawal of these lines;
- Cash flow assumptions (according to contractual maturity, as well as modelled for non-defined maturity such as current and savings accounts; taking into account scenario dependent renewal rates etc.)

Operational liquidity risk

The operational liquidity is measured by the (5, 30 and 90 days) liquidity gap. Liquidity gap is to entirely be covered by highly liquefiable core collateral in K&H.

Structural liquidity risk

Structural liquidity is managed through loan-to-deposit (LTD), balance sheet coverage ratio, deposit coverage ratio, FX financing adequacy ratio, net stable funding ratio and liquidity coverage ratio, which is a general indicator of liquidity.

Contingency liquidity risk

Contingency liquidity risk is assessed in the group on the basis of several liquidity stress scenarios. The aim of the stress tests is to measure how the liquidity buffer of the K&H Group evolves under stressed scenarios. For each scenario the evolution of the liquidity buffer is calculated: this is the amount of excess liquidity per time bucket. In essence, there are two different types of stress tests: general market and KBC / K&H specific scenarios. Under both scenarios K&H would achieve the internally set survival period.

Monitor & limit settings

Limits are set on most of the abovementioned measures. As already mentioned previously, the minimum liquidity limits that are applicable in the entities, are driven by KBC guidelines for liquidity risk management. K&H however has additional local limits in place, which give the group some extra safety. It is important to note that local treasury and local risk liquidity departments are responsible for the management of these local limits.

Analyze and advice

Risk Report – FY2012 Document version: v1.0 (2013.05.13) Page 70/79



In fact, all the previous and next steps in the liquidity risk management process are based on preparatory work of local ALM risk management. This preparatory work often boils down to analyzing (data for methodological development, risk positions, etc.) and advising (on business proposals, etc.), and has to be seen as the most important tasks of local VRM (more specifically local ALM risk management in this case).

Apart from the periodic follow-up of the above-mentioned measures and limits, local ALM Risk Management also considers the liquidity risk when looking at other business developments and commercial actions. It's important to mention that local ALM Risk Management never has the authority to solely decide in any of the steps in the liquidity risk management process, but only gives advice to local CROC regarding the implementation of an adequate framework, the acceptable level of risk, etc.

Reporting

Local liquidity reporting is done daily by Risk Management to Treasury (ALM desk) on operational liquidity limit monitoring; and monthly by Controlling department on the evolution of the Loan-to-Deposit (LTD) ratio. Monthly by Risk Management to Executive Committee (as part of the Integrated Risk Report) presenting the evolution of the operational liquidity and summarizing all liquidity measures. Liquidity stress test scenarios are calculated in KBC based on the input from local Risk Management. Results are also presented to the Audit Committee on a quarterly basis.

Response

When the liquidity risk reporting shows e.g. an overdraft of the operational liquidity risk limits, or a deterioration of the long term liquidity position, it's the responsibility of the (internal) stakeholders (i.e. committees receiving this info) to decide on possible remedial actions.



Chapter X – Appendix

Appendix

Abbreviations

BCBS	Basel Committee of Banking Supervision
CRD	Capital Requirements Directive (2006/48/EC)
HFSA	Hungarian Financial Supervisory Authority (in Hungarian: PSZÁF)
NBH	National Bank of Hungary
SRP	Supervisory Review Process
ECAP	Economic Capital
ICAAP	Internal Capital Adequacy Assessment Process
SREP	Supervisory Review and Evaluation Process
RWA	Risk Weighted Asset
IFRS	International Financial Reporting Standards
HAS	Hungarian Accounting Standards
ACIFE	Act on Credit Institutions and Financial Enterprises (Act No. CXII of 1996)
STA	Standardized approach (credit risk)
IRB	Internal Ratings Based approach (credit risk)
FIRB	Foundation IRB approach (credit risk)
AIRB	Advanced IRB approach (credit risk)
SMA	Standardized Measurement Approach (market risk)
IMA	Internal Models Approach (market risk)
BIA	Basic Indicator Approach (operational risk)
TSA	Standardized Approach (operational risk)
ASA	Alternative Standardized Approach (operational risk)
AMA	Advanced Measurement Approach (operational risk)
PD	Probability of Default
EAD	Exposure at Default
LGD	Loss Given Default
RAROC	Risk Adjusted Return on Capital
ERM	Enterprise-wide Risk Management
MCEER	Management Committee Eastern Europe and Russia
СТ	Country Team
BoD	Board of Directors
EXCO	Executive Committee
CROC	Capital and Risk Oversight Committee
CRC	Credit Risk Council
TRC	Trading Risk Council
ORC	Operational Risk Council
VRM	Value and Risk Management
ARC	Audit Committee
CRO	Chief Risk Officer
RC	Remuneration Committee
CrisCo	Crisis Committee
RCC	Retail Credit Committee
RPC	Retail Product Committee
RCs	Retail Committees
NCC NCSC	National Credit Committee
	National Credit Sub-Committee
	Corporate Institutional Committee



Scope of consolidation and participations

Enterprise	Owner "A"	Owner "B"	Direct investment of owner "A"	Direct investment of owner "B"	Total direct and indirect investment	Plannin g unit?	Status of operation	Classification according to ACIFE	Under the scope of consolidate d supervisiso n	Gross direct and indirect investments
K&H Autópark Kft.	K&H Bank ZRt.		100,00%		100,00%	yes	active	operative leasing	yes	10 000 000
K&H Eszközlízing Kft.	K&H Bank ZRt.		100,00%		100,00%	yes	active	operative leasing	yes	50 000 000
K&H Alkusz Kft.	K&H Bank ZRt.		100,00%		100,00%		active	other	no	22 933 000
K&H Lízingház ZRt. V.a	K&H Bank ZRt.		100,00%		100,00%		under dissolution	operative leasing	yes	20 000 000
K&H Lízing ZRt.	K&H Bank ZRt.		100,00%		100,00%		active	-	yes	50 000 000
K&H Ingatlanlízing ZRt.	K&H Bank ZRt.		100,00%		100,00%	yes	active	PIBB	yes	50 000 000
K&H Befektetési Alapkezelő ZRt.	K&H Bank ZRt.		100,00%		100,00%		active	-	yes	850 000 000
K&H Csoportszolgáltató Kft.	K&H Bank ZRt.		100,00%		100,00%		active	additional	yes	60 000 000
K&H Equities ZRt.	K&H Bank ZRt.		100,00%		100,00%		active	other	yes	4 771 172 643
Risk Kft. f.a.	K&H Bank ZRt.		100,00%		100,00%		under liquidation	other	no	512 940 512
GIRO Elszámolásforgalmi ZRt.	K&H Bank ZRt.		20,99%		20,99%		active	PIBB	no	247 086 667
Bankközi Informatika Szolgáltató	GIRO Elszámolásforgalmi ZRt.		100,00%		0,00%		-	-	-	-
Árpád Üzletház Egyesülés	K&H Bank ZRt.		7,52%		7,52%	-	-	-	-	
SWIFT S.C.	K&H Bank ZRt.		0,024%		0,00%		-	-	-	
VISA Inc.	K&H Bank ZRt.		0,043%		0,00%		-	-	-	
VISA Europe Limited	K&H Bank ZRt.		0,022%		0,00%		-	-	-	
K&H Faktor Zrt.	K&H Bank ZRt.		100,00%		100,00%	yes	active	PIBB	yes	450 000 000
Garantiqa Hitelgarancia Zrt.	K&H Bank ZRt.		13,30%		13,30%		-	-	-	
Kisvállalkozás-fejlesztő pénzügyi	Hitelgarancia ZRt.		1,14%		1,14%		-	-	-	-
HAGE Hajdúsági Agráripari ZRt.	K&H Bank ZRt.		25,00%		25,00%		active	other	no	542 020 693
HAGE Invest Kft.	HAGE Hajdúsági Agráripari ZRt.	Nagisz Zrt	95,56%	4,44%	100,00%		-	-	-	-
BIG-PIG Kft.	HAGE Hajdúsági Agráripari ZRt.	Nagisz Zrt	27,96%	49,58%	77,54%		-	-	-	-
Terményfeltáró Kft.	HAGE Hajdúsági Agráripari ZRt.		100,00%		100,00%		-	-	-	-
Nádudvari Elelmiszer Kft.	HAGE Hajdúsági Agráripari ZRt.	Nagisz Zrt	47,99%	51,96%	99,95%		-	-	-	-
Pannon Lúd Kft.	HAGE Hajdúsági Agráripari ZRt.		2,94%		2,94%	-	-	-	-	-

Table 30: Scope of consolidation and participations⁷ (part 1)

Enterprise	Consolidation method according to IAS	Consolidation method according to HFSA	Cause of exemptions	Comment	Credit- Capital conversion?	Supervised by corporate?	VB responsible
K&H Autópark Kft.	full consolidation	full consolidation			no		Peter Roebben
K&H Eszközlízing Kft.	full consolidation	full consolidation			no		Peter Roebben
K&H Alkusz Kft.	full consolidation	not in scope			no		Peter Roebben
K&H Lízingház ZRt. V.a	equity method	equity method		Closing audit report is available.	no		Peter Roebben
K&H Lízing ZRt.	full consolidation	full consolidation			no		Peter Roebben
K&H Ingatlanlízing ZRt.	full consolidation	full consolidation			no		Peter Roebben
K&H Befektetési Alapkezelő ZRt.	full consolidation	full consolidation			no		Hendrik Scheerlinck
K&H Csoportszolgáltató Kft.	full consolidation	full consolidation			no		Gombás Attila
K&H Equities ZRt.	full consolidation	full consolidation			no		Hendrik Scheerlinck
			0 7 110	under liquidation thus the Bank cannot practice its ownership			
Risk Kft. f.a. GIRO Elszámolásforgalmi ZRt.	not in scope	not in scope	SzTv 119.par.(1) c	rights; provisioned in 100% Pursuant to E-I 59/2005. resolution exempted from consolidated supervision	no		Peter Roebben Beke Lajos
Bankközi Informatika Szolgáltató	equity method	постазсоре	participation only through	consolidated supervision	110		Deke Lajus
ZRt.	not in scope	not in scope	affiliated company		no		
Árpád Üzletház Egyesülés	not in scope	not in scope	participation below 20%		10		Beke Lajos
SWIFT S.C.	not in scope	not in scope	participation below 20%		no		Beke Lajos
VISA Inc.	not in scope	not in scope	participation below 20%		no		Beke Lajos
VISA Europe Limited	not in scope	not in scope	participation below 20%				Beke Lajos
K&H Faktor Zrt.	full consolidation	full consolidation	participation below 20%		no	ves	Peter Roebben
Garantiga Hitelgarancia Zrt.	not in scope	not in scope	participation below 20%		no	yes	Peter Roebben
Kisvállalkozás-fejlesztő pénzügyi	not in scope	not in scope	participation below 20%		10		Feler Roebben
ZRt.	not in scope	not in scope	affiliated company		no		
HAGE Hajdúsági Agráripari ZRt.	equity method	not in scope	annated company	Bank does not have 25% voting power on parity base	no	ves	Peter Roebben
HAGE Invest Kft.	not in scope	not in scope	participation only through affiliated company	power on party base	10	yca	
BIG-PIG Kft.	not in scope	not in scope	participation only through affiliated company				
Terményfeltáró Kft.	not in scope	not in scope	participation only through affiliated company				
Nádudvari Élelmiszer Kft.	not in scope	not in scope	participation only through affiliated company				
Pannon Lúd Kft.	not in scope	not in scope	participation only through affiliated company	ticipations (part 2)			

Table 31: Scope of consolidation and participations (part 2)

The earnings from selling equities not part of the trading book in (14. § d) 2012 was 0 Ft.

Risk Report – FY2012 Document version: v1.0 (2013.05.13) Page 73/79

⁷ GIRO Elszámolásforgalmi Zrt. is consolidated under the equity method according to IFRS. The participation is valued at the amount that reflects the Group's share in the net assets of the company. The carrying amount of the participation in the Consolidated IFRS financial statements amounted to HUF 1 642 million at the end of 2012 and a gain of HUF 1 395 million was recorded in the consolidated income statement cumulatively (HUF 441 million gain in the consolidated income statement in 2012).

The participation in Visa Inc. is valued at fair value based on quoted market price, the fair value of the participation was HUF 1231 million at the end of 2012. The fair value adjustment amounted to HUF 951 million at the end of 2012. 2012 was the first year when fair value was applied, the fair value adjustment of HUF 951 million unrealised gain (before tax) was recorded in other comprehensive income.



Detailed breakdown of the total lending portfolio of K&H Group

Maturity (mln HUF)	CGCB	CORP	INST	PSE	RETAIL_ MORTGAGE	RETAIL_ OTHER	RGLA	SME	OTHER	TOTAL
<1 year	432 604	262 782	20 350	37	28 849	29 805	4 533	237 220	0	1 016 181
1 <= to <5 years	292 962	172 696	22 156	440	20 985	55 324	20 079	87 175	0	671 816
5 <= to <10 years	142 057	77 698	35 124	0	69 752	234	12 072	32 296	0	369 232
10 <= years	17 087	86 259	722	7	432 190	9 151	57 392	25 163	0	627 972
UFN	27 036	5 094	20 541	0	0	1 962	1 419	0	149 807	205 858
TOTAL	911 746	604 528	98 893	484	551 776	96 477	95 495	381 854	149 807	2 891 060

Table 32: Breakdown of the lending portfolio of K&H Bank by maturity and asset classes

Geographic region (mln HUF)	CGCB	CORP	INST	PSE	RETAIL_ MORTGAGE	RETAIL_ OTHER	RGLA	SME	OTHER	TOTAL
Africa	0	0	25	0	0	0	0	0	0	25
Asia	0	0	133	0	0	0	0	0	0	133
Central & Eastern Europe	911 746	557 806	31 932	484	551 776	96 477	95 495	377 306	149 807	2 772 829
Latin America	0	1	0	0	0	0	0	0	0	1
Middle East	0	0	124	0	0	0	0	0	0	124
North America	0	715	9 645	0	0	0	0	238	0	10 597
Australia and Oceania	0	0	53	0	0	0	0	0	0	53
Western Europe	0	46 007	56 982	0	0	0	0	4 310	0	107 298
Total	911 746	604 528		484	551 776	96 477	95 495	381 854	149 807	2 891 060

Table 33: Breakdown of the lending portfolio of K&H Bank by continents and asset classes

Code	Country (mln HUF)	CGCB	CORP	INST	PSE	RETAIL_ MORTGA GE	RETAIL_ OTHER	RGLA	SME	OTHER	TOTAL
AT	AUSTRIA	0	1 088	38	0	0	0	0	2	0	1 128
AU	AUSTRALIA	0	0	53	0	0	0	0	0	0	53
BE	BELGIUM	0	24 803	14 284	0	0	0	0	4 164	0	43 251
	REPUBLIC OF										
BY	BELARUS	0	0	0	0	0	0	0	0	0	0
BZ	BELIZE	0	0	0	0	0	0	0	0	0	0

Risk Report – FY2012 Document version: v1.0 (2013.05.13) Page 74/79



CA	CANADA	0	0	34	0	0	0	0	0	0	34
CH	SWITZERLAND	0	0	6 147	0	0	0	0	0	0	6 147
CY	CYPRUS	0	0	0	0	0	0	0	0	0	0
CZ	CZECH REPUBLIC	0	0	447	0	0	0	0	0	0	447
DE	GERMANY	0	26	2 874	0	0	0	0	65	0	2 965
DK	DENMARK	0	0	50	0	0	0	0	0	0	50
DO	DOMINICAN REPUBLIC	0	0	0	0	0	0	0	0	0	0
ES	SPAIN	0	0	119	0	0	0	0	0	0	119
FR	FRANCE	0	221	525	0	0	0	0	0	0	745
GB	UNITED KINGDOM	0	1	28 753	0	0	0	0	80	0	28 834
GI	GIBRALTAR	0	0	0	0	0	0	0	0	0	0
HK	HONG KONG	0	0	0	0	0	0	0	0	0	0
HR	REPUBLIC OF CROATIA	0	0	0	0	0	0	0	0	0	0
HU	HUNGARY	911 746	545 141	30 838	454	551 776	96 477	95 495	377 306	149 807	2 759 039
IE	IRELAND	0	12 751	0	0	0	0	0	0	0	12 751
IL	ISRAEL	0	0	0	0	0	0	0	0	0	0
IN	INDIA	0	0	45	0	0	0	0	0	0	45
IT	ITALY	0	1 339	0	0	0	0	0	0	0	1 339
JP	JAPAN	0	0	88	0	0	0	0	0	0	88
KY	CAYMAN ISLANDS	0	0	0	0	0	0	0	0	0	0
	REPUBLIC OF										
KZ	KAZAKHSTAN	0	0	122	0	0	0	0	0	0	122
LI	LIECHTENSTEIN	0	0	0	0	0	0	0	0	0	0
LU	LUXEMBOURG	0	0	3 409	0	0	0	0	0	0	3 409
MA	MOROCCO	0	0	0	0	0	0	0	0	0	0
MH	MARSHALL ISLANDS	0	0	0	0	0	0	0	0	0	0
MT	MALTA	0	0	0	0	0	0	0	0	0	0
NL	NETHERLANDS	0	5 778	471	0	0	0	0	0	0	6 249
NO	NORWAY	0	0	177	0	0	0	0	0	0	177
PA	PANAMA	0	1	0	0	0	0	0	0	0	1
PE	PERU	0	0	0	0	0	0	0	0	0	0
PL	POLAND	0	0	15	0	0	0	0	0	0	15
QA	QATAR	0	0	35	0	0	0	0	0	0	35
RO	ROMANIA	0	11 935	20	0	0	0	0	0	0	11 955
RS	SERBIA	0	0	0	0	0	0	0	0	0	0
RU	RUSSIAN FEDERATION	0	0	0	30	0	0	0	0	0	30

Risk Report – FY2012 Document version: v1.0 (2013.05.13) Page 75/79



SE	SWEDEN	0	0	135	0	0	0	0	0	0	135
	REPUBLIC OF										
SI	SLOVENIA	0	0	445	0	0	0	0	0	0	445
SK	SLOVAK REPUBLIC	0	729	45	0	0	0	0	0	0	774
ΤN	TUNISIA	0	0	24	0	0	0	0	0	0	24
TR	TURKEY	0	0	89	0	0	0	0	0	0	89
	UNITED STATES OF										
US	AMERICA	0	714	9 611	0	0	0	0	238	0	10 563
	BRITISH VIRGIN										
VG	ISLANDS	0	0	0	0	0	0	0	0	0	0
VI	US VIRGIN ISLANDS	0	0	0	0	0	0	0	0	0	0
ZA	SOUTH AFRICA	0	0	2	0	0	0	0	0	0	2
	TOTAL	911 746	604 528	98 893	484	551 776	96 477	95 495	381 854	149 807	2 891 060

Table 34: Breakdown of the lending portfolio of K&H Bank by countries and asset classes

Sector (min HUF)	CGCB	CORP	INST	PSE	RETAIL_ MORTGAGE	RETAIL_ OTHER	RGLA	SME	OTHER	TOTAL
Agriculture, Farming & Fishing	0	23 298	0	0	0	0	0	48 333	0	71 631
Authorities	911 746	9 733	230	483	0	0	89 158	18 348	0	1 029 698
Automotive	0	34 603	0	0	0	0	0	22 904	0	57 507
Aviation	0	7 330	0	0	0	0	0	887	0	8 217
Beverages	0	1 501	0	0	0	0	0	5 778	0	7 279
Building & Construction	0	52 119	0	0	0	0	0	25 826	0	77 945
Chemicals	0	54 396	0	0	0	0	0	12 009	0	66 405
Commercial Real Estate	0	39 718	0	0	0	0	0	14 641	0	54 360
Consumer Products	0	26	0	0	0	0	0	1 344	0	1 371
Distribution	0	46 534	0	0	0	0	0	77 690	0	124 224
Electricity	0	27 422	0	0	0	0	0	10 920	0	38 341
Electrotechnics	0	14 564	0	0	0	0	0	10 398	0	24 962
Finance & Insurance	0	70 713	98 663	2	0	0	6 337	20 986	0	196 701
Food Producers	0	29 314	0	0	0	0	0	22 418	0	51 732
Horeca	0	18 497	0	0	0	0	0	9 066	0	27 563

Risk Report – FY2012 Document version: v1.0 (2013.05.13) Page 76/79



ІТ	0	408	0	0	0	0	0	270	0	677
Machinery & Heavy Equipment	0	5 495	0	0	0	0	0	7 554	0	13 049
Media	0	4	0	0	0	0	0	877	0	881
Metals	0	3 300	0	0	0	0	0	16 054	0	19 353
Oil, Gas & Other Fuels	0	40 272	0	0	0	0	0	410	0	40 682
Paper & Pulp	0	13 990	0	0	0	0	0	3 404	0	17 394
Services	0	57 976	0	0	0	0	0	26 813	0	84 789
Shipping	0	1 641	0	0	0	0	0	12 518	0	14 159
Telecom	0	25 786	0	0	0	0	0	572	0	26 357
Textile & Apparel	0	439	0	0	0	0	0	1 964	0	2 402
Timber & Wooden Furniture	0	160	0	0	0	0	0	3 385	0	3 545
Tobacco	0	1 005	0	0	0	0	0	0	0	1 005
Traders	0	10 456	0	0	0	0	0	2 399	0	12 854
Water	0	5 514	0	0	0	0	0	4 066	0	9 580
other (UNIDENTIFIED)	0	8 315	0	0	551 776	96 477	0	21	149 807	806 396
Total	911 746	604 528	98 893	484	551 776	96 477	95 495	381 854	149 807	2 891 060

Table 35: Breakdown of the lending portfolio of K&H Bank by sectors and asset classes



Detailed breakdown of the lending portfolio of K&H Group affected by loan loss allowances

Sector (min HUF)	CGCB	CORP	INST	RETAIL_ MORTGAGE	RETAIL_ OTHER	RGLA	SME	OTHER	TOTAL
Agriculture, Farming & Fishing	0	4 166	0	0	0	0	682	0	4 848
Authorities	411	0	0	0	0	5 652	0	0	6 063
Automotive	0	129	0	0	0	0	1 098	0	1 226
Aviation	0	5 947	0	0	0	0	40	0	5 987
Building & Construction	0	8 323	0	0	0	0	1 606	0	9 929
Chemicals	0	28	0	0	0	0	322	0	350
Commercial Real Estate	0	26 545	0	0	0	0	3 865	0	30 410
Consumer Products	0	0	0	0	0	0	41	0	41
Distribution	0	1 524	0	0	0	0	6 622	0	8 146
Electricity	0	0	0	0	0	0	6 044	0	6 044
Electrotechnics	0	23	0	0	0	0	184	0	208
Finance & Insurance	0	212	11 265	0	0	0	20	0	11 497
Food Producers	0	977	0	0	0	0	474	0	1 451
Horeca	0	3 745	0	0	0	0	488	0	4 233
IT	0	0	0	0	0	0	9	0	9
Machinery & Heavy Equipment	0	0	0	0	0	0	303	0	303
Media	0	0	0	0	0	0	141	0	141
Metals	0	5	0	0	0	0	2 777	0	2 783
Services	0	948	0	0	0	0	1 913	0	2 861
Shipping	0	1 321	0	0	0	0	11 369	0	12 690
Telecom	0	0	0	0	0	0	282	0	282
Textile & Apparel	0	0	0	0	0	0	86	0	86
Timber & Wooden Furniture	0	0	0	0	0	0	204	0	204
Traders	0	35	0	0	0	0	37	0	72
UNIDENTIFIED	790	2 309	0	415 528	92 230	0	0	3 920	514 777
Water	0	1 256	0	0	0	0	0	0	1 256
Total	1 201	57 493	11 265	415 528	92 230	5 652	38 607	3 920	625 896

Table 36: Breakdown of the lending portfolio of K&H Bank affected by loan loss allowances by sectors and asset classes (exposures pre credit conversion factors)



Sector (min HUF)	CGCB	CORP	INST	RETAIL_ MORTGAGE	RETAIL_ OTHER	RGLA	SME	OTHER	TOTAL
Agriculture, Farming & Fishing	0	3 017	0	0	0	0	570	0	3 588
Authorities	3	0	0	0	0	775	0	0	778
Automotive	0	66	0	0	0	0	357	0	423
Aviation	0	136	0	0	0	0	24	0	160
Building & Construction	0	5 329	0	0	0	0	1 276	0	6 605
Chemicals	0	0	0	0	0	0	166	0	166
Commercial Real Estate	0	4 967	0	0	0	0	2 716	0	7 683
Consumer Products	0	0	0	0	0	0	18	0	18
Distribution	0	1 382	0	0	0	0	4 794	0	6 176
Electricity	0	0	0	0	0	0	5 734	0	5 734
Electrotechnics	0	23	0	0	0	0	158	0	181
Finance & Insurance	0	212	275	0	0	0	20	0	507
Food Producers	0	657	0	0	0	0	299	0	956
Horeca	0	1 490	0	0	0	0	67	0	1 557
IT	0	0	0	0	0	0	8	0	8
Machinery & Heavy Equipment	0	0	0	0	0	0	164	0	164
Media	0	0	0	0	0	0	112	0	112
Metals	0	1	0	0	0	0	2 543	0	2 544
Services	0	841	0	0	0	0	1 504	0	2 345
Shipping	0	517	0	0	0	0	3 185	0	3 702
Telecom	0	0	0	0	0	0	270	0	270
Textile & Apparel	0	0	0	0	0	0	60	0	60
Timber & Wooden Furniture	0	0	0	0	0	0	96	0	96
Traders	0	9	0	0	0	0	20	0	29
UNIDENTIFIED	790	2 309	0	42 425	25 982	0	0	3 920	75 426
Water	0	447	0	0	0	0	0	0	447
Total	793	21 403	275	42 425	25 982	775	24 162	3 920	119 734

Table 37: Breakdown of the lending portfolio of K&H Bank affected by loan loss allowances by sectors and asset classes (values adjustments and provisions)